

2018 ANNUAL REPORT

GRADUATION AND EMPLOYMENT CHARTS

DATA PRESENTED FOR THE CONSIDERATION OF:

THE ACCREDITING COMMISSION OF CAREER SCHOOLS AND COLLEGES (ACCSC)

BY:

WEST COAST ULTRASOUND INSTITUTE

MAIN CAMPUS

291 SOUTH LA CIENEGA BOULEVARD, SUITE 500 BEVERLY HILLS, CALIFORNIA 90211

ONTARIO BRANCH CAMPUS

3700 EAST INLAND EMPIRE BOULEVARD, SUITE 235 ONTARIO, CALIFORNIA 91764

PHOENIX BRANCH CAMPUS

4250 EAST CAMELBACK ROAD, BLDG K-190 PHOENIX, AZ 85018

2018 ACCSC Annual Report - Graduation & Employment Summary


West			Beverly H	ills		Ontario)		Phoenix	(
Thorrodge Persons Called C		Cohort	Graduation	Employment	Cohort	Graduation	Employment	Cohort	Graduation	Employment
or Imaging & d	Credential	Size	Rate	Rate	Size	Rate	Rate	Size	Rate	Rate
Magnetic Resonance									Program not availble at this	Program not availble at this
Imaging (Short) 1	Diploma	0	0%	0%	6	100%	100%	n/a	campus	campus
Pediatric Cardiac										
Ultrasound and										
Congenital Heart										
Disease 1	Diploma	7	100%	86%	6	100%	80%	0	0%	0%
Magnetic Resonance										
Imaging (Long) 2	Diploma	0	0%	0%	0	0%	0%	0	0%	0%
Vanakina al Niveria a	Dinlama		F.CO/	4000/	6.4	F.00/	750/		Program not availble at this	Program not availble at this
Vocational Nursing 2	Diploma	9	56%	100%	64	50%	75%	n/a	campus	campus
Magnetic Resonance Imaging 3	AAS	36	75%	74%	16	50%	88%	9	100%	89%
Cardiovascular										
Sonography 3	AAS	84	56%	73%	35	51%	75%	61	64%	83%
Diagnostic Medical										
Sonography 3	AAS	95	49%	70%	110	65%	75%	114	77%	76%
Diagnostic Medical										
Sonography 4	BS	n/a	n/a	n/a	n/a	n/a	n/a	n/a	n/a	n/a
Diagnostic										
Cardiovascular										
Sonography 4	BS	n/a	n/a	n/a	n/a	n/a	n/a	n/a	n/a	n/a
RN to BSN Degree		,	,		,	,		,	,	,
Completion 3	BS	n/a	n/a	n/a	n/a	n/a	n/a	n/a	n/a	n/a

¹ The graduation rate and employment rate are based off of the cohort of students starting between 3/2016 and 2/2017.

² The graduation rate and employment rate are based off of the cohort of students starting between 6/2015 and 5/2016.

³ The graduation rate and employment rate are based off of the cohort of students starting between 1/2015 and 12/2015.

⁴ This program is new (no cohort of students starting between 10/2012-9/2013). Graduation and employment rates are unknown at this time.



291 S. La
Address1: Cienega City: Beverly Hills State: CA Zip: 90211
Blvd.Ste.#500

				UATION										
		Yo	u must	SAVE ti	ne G&I	E form t	o calcu	late tot	als					
Cancel										☑ Complete			Save	
Approved Program Title:		cular Sono	graphy						.,					
Program Code:	164										<u> </u>			
Credential:	AAS										<u> </u>			
Report Date:	7/2018		Program	Length in I	Months:	()	18							
Beginning Date:	1/2015		End Date	:			12/201	5						
Is this chart for a satellite location? O Yes No			<u> </u>	`										
Is this chart for a program offered 100% via Distance B	Education?	O Yes	No		PORTI	NG PER	IOD							
Class Start Date (eg 01/15):	01/15	04/15	07/15	10/15									Total	%
Number Started:	31	19	18	16									84	
Transfers to Another Program:	0	0	0	0									0	0%
Transfers from Another Program:	0	0	0	0									0	0%
Total Starts (+/- Transfers):	31	19	18	16	0	0	0	0	0	0	0	0	84	
Unavailable for Graduation:	0	0	0	0									0	0%
Students Available For Graduation:	31	19	18	16	0	0	0	0	0	0	0	0	84	1009
Withdrawn/Terminated Students:	11	12	7	7									37	44%
Graduates within 150% Program Length:	20	7	11	9	0	0	0	0	0	0	0	0	47	56%
GRADUATION RATE		37%	61%	56%	0%	0%	0%	0%	0%	0%	0%	0%		56%
					7.0	-	7.0	- 70	- 70	7.0	7.0	0,0		
Graduates - Further Education:	1	1	0	0			_						2	4%
Graduates - Unavailable for Employment: 🤎	0	0	0	0									0	0%
Graduates - Available for Employment:	19	6	11	9	0	0	0	0	0	0	0	0	45	96%
Graduates - Employed in Field:	14	5	7	7									33	73%
EMPLOYMENT RATE	74%	83%	64%	78%	0%	0%	0%	0%	0%	0%	0%	0%		73%
Graduates - Unrelated Occupation:	0	0	0	0									0	0%
Graduates - Unemployed:	5	1	4	2									12	27%
Graduates - Unknown:	0	0	0	0									0	0%
Non-Graduated Students Who Obtained		-		0										70
Training Related Employment		0	0	0									0	0%
Employment Rate with Non-Graduated Employed Students	74%	83%	64%	78%	0%	0%	0%	0%	0%	0%	0%	0%		73%
	, = -													
Licensure / Contification Name:	LICE	NSURE	/ CERT	IFICAT	TON E	XAMIN	ALION	PASS RA	A FES CH	IART				
Licensure / Certification Name: 1. Class Start Date:	01/15	04/15	07/15	10/15										
2. Number of Graduates:	20	7	11	9		-	-	-			1		47	
3. # of Graduates Taking Exam:	0	0	0	0									0	
1. # of Graduates Passing Exam:	0	0	0	0									0	
5. Percentage of Grads Passing Exam:		o	0	0	0	0	0	0	0	0	0	0	0	Avg
	0	0	0	0								U	0	0
Licensure / Certification Examination Agency Rate:														




291 S. La
Address1: Cienega City: Beverly Hills State: CA Zip: 90211
Blvd.Ste.#500

			GRAD	JATION	AND E	MPLO	MENT	CHART						
		Yo	u must	SAVE t	he G&E	form t	o calcu	late tot	als					
Cancel										☑ Complete			Save	
Approved Program Title:		: Medical S	Sonograph	/					.,					
Program Code:	164													
Credential:	AAS		<u> </u>			2								
teport Date:	7/2018		Program	Length in I	Months:	9)	18							
Seginning Date:	1/2015		End Date	:			12/201	5						
s this chart for a satellite location? \bigcirc Yes $\ lacktriangledown$ No $\ lacktriangledown$			<u> </u>	١										
s this chart for a program offered 100% via Distance I	Education?	O Yes	No		PORTIN	IG PER	OD							
Class Start Date (eg 01/15):	01/15	04/15	07/15	10/15									Total	%
Number Started:	22	25	15	33									95	İ
ransfers to Another Program:	0	0	0	0									0	0%
ransfers from Another Program:	0	0	0	0									0	0%
Fotal Starts (+/- Transfers):	22	25	15	33	0	0	0	0	0	0	0	0	95	
Jnavailable for Graduation:	0	0	0	0									0	0%
Students Available For Graduation:	22	25	15	33	0	0	0	0	0	0	0	0	95	100%
Vithdrawn/Terminated Students:	8	12	7	21		ĺ							48	51%
Graduates within 150% Program Length:	14	13	8	12	0	0	0	0	0	0	0	0	47	49%
GRADUATION RATE	64%	52%	53%	36%	0%	0%	0%	0%	0%	0%	0%	0%		49%
Graduates - Further Education:	1	1	0	0									2	4%
Graduates - Unavailable for Employment:	1	0	0	0									1	2%
Graduates - Available for Employment:	12	12	8	12	0	0	0	0	0	0	o	o	44	94%
Graduates - Employed in Field:	8	11	3	9									31	70%
EMPLOYMENT RATE	67%	92%	38%	75%	0%	0%	0%	0%	0%	0%	0%	0%		70%
Graduates - Unrelated Occupation:	0	0	0	0									0	0%
Graduates - Unemployed:	4	1	5	3									13	30%
Graduates - Unknown:	0	0	0	0									0	0%
Non-Graduated Students Who Obtained Training Related Employment	(1)	0	0	0									0	0%
Employment Rate with Non-Graduated Employed Students		92%	38%	75%	0%	0%	0%	0%	0%	0%	0%	0%		70%
	LTC	NCUDE	/ CEDI	TETCAT	TON EV	/ A M/T NI /	TION	DACC D	ATEC CL	IADT				
icensure / Certification Name:	LICE	.NOUKE	. / CERI	IFICAL	ION E	VALITIA!	TION I	PASS RA	TILS CF	IANI				
. Class Start Date:	01/15	04/15	07/15	10/15										
. Number of Graduates:	14	13	8	12									47	
. # of Graduates Taking Exam:	0	0	0	0									0	
. # of Graduates Passing Exam:	0	0	0	0									0	
i. Percentage of Grads Passing Exam:	0	0	0	0	0	0	0	0	0	0	0	o	0	Avg.
icensure / Certification Examination Agency Rate:	0	0	0	0									0	0
Cancel													Save	



291 S. La
Address1: Cienega City: Beverly Hills State: CA Zip: 90211
Blvd.Ste.#500

			GRADI	JATION	I AND	EMPLO'	YMENT	CHART						
		Yo	u must	SAVE t	he G&	E form	to calcu	late tot	als					
Cancel										☑ Complet	e		Save	
Approved Program Title:		Resonanc	e Imaging						.,,					
Program Code:	199										-			
Credential:	AAS					<u> </u>			-					
Report Date:	7/2018		Program	Length in I	Months:	()	18							
Beginning Date:	1/2015		End Date	:			12/201	5						
is this chart for a satellite location? OYes ® No 🥝		○ Vec	No)										
s this chart for a program offered 100 % via Distance i	-uucation:	0 163	9110 -		PORTI	NG PER	IOD							
Class Start Date (eg 01/15):	01/15	04/15	07/15	10/15									Total	%
Number Started:	9	8	8	11									36	
Fransfers to Another Program:	0	0	0	0									0	0%
Fransfers from Another Program:	0	0	0	0									0	0%
Total Starts (+/- Transfers):	9	8	8	11	0	0	0	0	0	0	0	0	36	
Unavailable for Graduation:	0	0	0	0									0	0%
Students Available For Graduation:	9	8	8	11	0	0	0	0	0	0	0	0	36	100%
Withdrawn/Terminated Students:	2	1	5	1	U		0			U		U	9	25%
·	7	7					_		_					_
Graduates within 150% Program Length:	-	-	3	10	0	0	0	0	0	0	0	0	27	75%
GRADUATION RATE	/8%	88%	38%	91%	0%	0%	0%	0%	0%	0%	0%	0%		75%
Graduates - Further Education:	0	0	0	0									0	0%
Graduates - Unavailable for Employment:	0	0	0	0									o	0%
Graduates - Available for Employment:	7	7	3	10	0	0	0	0	0	0	o	o	27	100%
Graduates - Employed in Field:	5	6	3	6									20	74%
EMPLOYMENT RATE	71%	86%	100%	60%	0%	0%	0%	0%	0%	0%	0%	0%		74%
Graduates - Unrelated Occupation:	0	0	0	0									0	0%
Graduates - Unemployed:	2	1	0	4									7	26%
Graduates - Unknown:	0	0	0	0									0	0%
Non-Graduated Students Who Obtained		0	0	0									0	0%
Training Related Employment Employment Rate with					004	004	0%	0%	0%	0%	0%	0%		74%
Non-Graduated Employed Students	7 - 70	00 70	100%	70	0 70	0%	70	O 70	0 70	O 70	70	70		7 - 70
	LICE	NSURE	/ CERT	IFICAT	ION E	XAMIN	ATION I	PASS RA	ATES CH	IART				
icensure / Certification Name:														
. Class Start Date:	i —	04/15	07/15	10/15										
. Number of Graduates:	7	7	3	10					-				27	
8. # of Graduates Taking Exam:	0	0	0	0									0	
. # of Graduates Passing Exam:	0	0	0	0									0	
5. Percentage of Grads Passing Exam:	0	0	0	0	0	0	0	0	0	0	0	0	0	Avg
icensure / Certification Examination Agency Rate:	0	0	0	0									0	0
	_				_									_



291 S. La
Address1: Cienega Blvd.Ste.#500

City: Beverly Hills

State: CA Zip: 90211

						EMPLO'								
	Г	Yo	u must	SAVE t	he G&	E form t	o calcu	late tot	als		Г			
Cancel									I	☑ Complete			Save	
Approved Program Title:	Vocationa	l Nursing												
Program Code:	1715													
Credential:	Diploma													
Report Date:	7/2018		Program I	Length in	Months:	(15							
Beginning Date:	6/2015		End Date:				5/2016							
Is this chart for a satellite location? OYes ® No 🥝 Is this chart for a program offered 100% via Distance I	Education?	O Yes	No)										
	1				PORTI	NG PER	IOD							
Class Start Date (eg 01/15):	07/15	10/15	01/16	04/16									Total	%
Number Started:	0	0	9	0									9	
Transfers to Another Program:	0	0	0	0									0	0%
Transfers from Another Program:	0	0	0	0									0	0%
Total Starts (+/- Transfers):	0	0	9	0	0	0	0	0	0	0	0	0	9	
Unavailable for Graduation:	0	0	0	0									0	0%
Students Available For Graduation:	0	0	9	0	0	0	0	0	0	0	0	0	9	100%
Withdrawn/Terminated Students:	0	0	4	0	ĺ								4	44%
Graduates within 150% Program Length:	0	0	5	0	0	0	0	0	0	0	0	0	5	56%
GRADUATION RATE	0%	0%	56%	0%	0%	0%	0%	0%	0%	0%	0%	0%		56%
Graduates - Further Education:	0	0	1	0									1	20%
Graduates - Unavailable for Employment: 🤍	0	0	0	0									0	0%
Graduates - Available for Employment:	0	0	4	0	0	0	0	0	0	0	0	o	4	80%
Graduates - Employed in Field:	0	0	4	0									4	100%
EMPLOYMENT RATE	0%	0%	100%	0%	0%	0%	0%	0%	0%	0%	0%	0%		100%
Graduates - Unrelated Occupation:	0	0	0	0									0	0%
Graduates - Unemployed:	0	0	0	0	Ì	İ							0	0%
Graduates - Unknown:	0	0	0	0	İ								o	0%
Non-Graduated Students Who Obtained Training Related Employment		0	0	0									0	0%
Employment Rate with Non-Graduated Employed Students	0%	0%	100%	0%	0%	0%	0%	0%	0%	0%	0%	0%		100%
	LICE	NSURE	/ CERT	IFICAT	ION E	XAMIN	ATION	PASS RA	ATES CH	IART				
Licensure / Certification Name:	BPVNT													
1. Class Start Date:	07/15	10/15	01/16	04/16										
2. Number of Graduates:	0	0	5	0									5	
3. # of Graduates Taking Exam:	0	0	4	0									4	
4. # of Graduates Passing Exam:	0	0	4	0									4	
5. Percentage of Grads Passing Exam:	0	0	100	0	0	0	0	0	0	0	0	0	100	Avg.
Licensure / Certification Examination Agency Rate:	0	0	0	0									0	0
Cancel													Save	ш

1 of 1 10/8/2018, 7:15 PM



291 S. La
Address1: Cienega City: Beverly Hills State: CA Zip: 90211
Blvd.Ste.#500


			CDADI	IATION	LAND	EMBLO	VMENIT	CHART						
		V	GKADI u must				YMENT		ale					
	1	10	u must	SAVE U	ne Ga	E IOIIII	to carcu	iiate tot	ais		1			
Cancel										☑ Complete	e		Save	
Approved Program Title:	Pediatric (Cardiac Ult	rasound a	nd Conger	nital Hear	t Disease	(PED Echo)						
Program Code:	170													
Credential:	Diploma													
Report Date:	7/2018		Program	Length in I	Months:	②	9							
Beginning Date:	3/2016		End Date	:			2/2017							
Is this chart for a satellite location? ○ Yes ● No 🥝)													
			<u> </u>											
Is this chart for a program offered 100% via Distance	Education?	O Yes	No		PORTI	NG PER	IOD							
Class Start Date (eg 01/15):	04/16	07/16	10/16	01/17									Total	%
Number Started:	0	0	0	7						Ì			7	İ
Transfers to Another Program:	0	0	0	0									0	0%
Transfers from Another Program:	0	0	0	0									0	0%
Total Starts (+/- Transfers):	0	0	0	7	0	0	0	0	0	0	0	0	7	
Unavailable for Graduation:	0	0	0	0									0	0%
Students Available For Graduation:	0	0	0	7	0	0	0	0	0	0	0	0	7	100%
Withdrawn/Terminated Students:	0	0	0	0		Ť							0	0%
Graduates within 150% Program Length:	0	0	0	7	0	0	0	0	0	0	0	0	7	100%
GRADUATION RATE	-	0%	0%	100%	0%	0%	0%	0%	0%	0%	0%	0%	-	100%
Graduates - Further Education:	0	0	0	0									0	0%
	0	0	0	0							1		0	0%
	0	0	0	7	o	0	0	0	0	0	0	0	7	
Graduates - Available for Employment:	1				U	-	U	0	U	U	U	U		100%
Graduates - Employed in Field:	0	0	0	6		_					_		6	86%
EMPLOYMENT RATE		0%		86%	0%	0%	0%	0%	0%	0%	0%	0%		86%
Graduates - Unrelated Occupation:	0	0	0	0									0	0%
Graduates - Unemployed:	0	0	0	0									0	0%
Graduates - Unknown:	0	0	0	1									1	14%
Non-Graduated Students Who Obtained Training Related Employment		0	0	0									0	0%
Employment Rate with Non-Graduated Employed Students	0%	0%	0%	86%	0%	0%	0%	0%	0%	0%	0%	0%		86%
	ııcı	NSURF	/ CERT	ΊFΙCΔΤ	TON F	XAMTN	ATION I	PASS RA	ATES CH	IART				
Licensure / Certification Name:			,											
1. Class Start Date:	04/16	07/16	10/16	01/17										
2. Number of Graduates:	0	0	0	7									7	
3. # of Graduates Taking Exam:	0	0	0	0									0	
4. # of Graduates Passing Exam:	0	0	0	0									0	
5. Percentage of Grads Passing Exam:	0	0	0	0	0	0	0	0	0	0	0	0	0	Avg.
Licensure / Certification Examination Agency Rate:	0	0	0	0									0	0
Cancel													Save	

1 of 1 10/8/2018, 7:14 PM



291 S. La
Address1: Cienega City: Beverly Hills State: CA Zp: 90211

			GRADI	UATION	AND	EMPLO	MENT	CHART						
		Yo	u must	SAVE t	he G&I	E form t	o calcu	late tot	als					
Cancel										☑ Complete		Sa	ive	
Approved Program Title:	Magnetic	Resonanc	e Imaging	(Short)							İ			
Program Code:	160													
Credential:	Diploma												,	
Report Date:	7/2018		Program	Length in I	Months:	②	9							
Beginning Date:	3/2016		End Date	:			2/2017							
Is this chart for a satellite location? ○Yes ® No ❷ Is this chart for a program offered 100% via Distance I		OVec	No O)										
is this chart for a program offered 100% via Distance i	uucations	O res	9 140		PORTI	NG PER	IOD							
Class Start Date (eg 01/15):	04/16	07/16	10/16	01/17									Total	%
Number Started:	0	0	0	0									0	
Transfers to Another Program:	0	0	0	0									0	0%
Transfers from Another Program:	0	0	0	0									0	0%
Total Starts (+/- Transfers):	0	0	0	0	0	0	0	0	0	0	0	0	0	
Unavailable for Graduation:	0	0	0	0						T)			0	0%
Students Available For Graduation:	0	0	0	0	0	0	0	0	0	0	0	0	0	0%
Withdrawn/Terminated Students:	0	0	0	0									0	0%
Graduates within 150% Program Length:	0	0	0	0	0	0	0	0	0	0	0	0	0	0%
GRADUATION RATE	0%	0%	0%	0%	0%	0%	0%	0%	0%	0%	0%	0%		0%
Graduates - Further Education:	0	0	0	0		İ							0	0%
Graduates - Unavailable for Employment:	0	0	0	0	 								0	0%
Graduates - Available for Employment:	0	0	o	0	0	0	0	0	0	0	0	0	0	0%
Graduates - Employed in Field:	0	0	0	0									0	0%
EMPLOYMENT RATE	0%	0%	0%	0%	0%	0%	0%	0%	0%	0%	0%	0%		0%
Graduates - Unrelated Occupation:	0	0	0	0	70	70	70	7.0	7.0	O 70	7.0	0 70	0	0%
Graduates - Unemployed:	0	0	0	0									0	0%
Graduates - Unknown:	0	0	0	0									0	0%
Non-Graduated Students Who Obtained			i											
Training Related Employment		0	0	0									0	0%
Employment Rate with Non-Graduated Employed Students	0%	0%	0%	0%	0%	0%	0%	0%	0%	0%	0%	0%		0%
	LTC	NCUP	/ CEPT	TETOAT	TON 5	V A B4TB1	TTON	DACC D	ATEC C	IADT				
Licensure / Certification Name:	LICE	INSUKE	/ CEKI	TLICAL	TON E	VAINTIN	411ON	PASS RA	AIES Ch	IAKI				
Class Start Date:	04/16	07/16	10/16	01/17							1		T.	
2. Number of Graduates:	0	0	0	0									0	
3. # of Graduates Taking Exam:	0	0	0	0									0	Ì
4. # of Graduates Passing Exam:	0	0	0	0									0	
5. Percentage of Grads Passing Exam:	0	0	0	0	0	0	0	0	0	0	0	0	0	Avg.
Licensure / Certification Examination Agency Rate:	0	0	0	0									0	0
													*	



291 S. La
Address1: Cienega City: Beverly Hills State: CA Zip: 90211
Blvd.Ste.#500

			GRADI	JATION	AND E	MPLOY	MENT	CHART						
		Yo	u must	SAVE t	he G&E	form t	o calcu	late tota	als					
Cancel										☑ Complete		Sa	ve	
Approved Program Title:	Magnetic	Resonanc	e Imaging	(Long)										
Program Code:	120													
Credential:	Diploma								-					
Report Date:	7/2018		Program	Length in I	Months:	9)	15							
Beginning Date:	6/2015		End Date	:			5/2016							
Is this chart for a satellite location? ○ Yes ● No 🥹			<u> </u>											
Is this chart for a program offered 100% via Distance	Education?	O Yes	No ✓		PORTIN	IG PERI	OD							
Class Start Date (eg 01/15):	07/15	10/15	01/16	04/16									Total	%
Number Started:	0	0	0	0									0	1
Transfers to Another Program:	0	0	0	0									0	0%
Transfers from Another Program:	0	0	0	0									0	0%
Total Starts (+/- Transfers):	0	0	0	0	0	0	0	0	0	0	0	0	0	+
Unavailable for Graduation:	0	0	0	0									0	0%
Students Available For Graduation:	0	0	0	0	0	0	0	0	0	0	0	0	0	0%
Withdrawn/Terminated Students:	0	0	0	0		ĺ							0	0%
Graduates within 150% Program Length:	0	0	0	0	0	0	0	0	0	0	0	0	0	0%
GRADUATION RATE	0%	0%	0%	0%	0%	0%	0%	0%	0%	0%	0%	0%		0%
Graduates - Further Education:	0	0	0	0				i		İ			0	0%
	0	0	0	0		İ							0	0%
Graduates - Unavailable for Employment: Graduates - Available for Employment:	0	0	0	0	0	0	0	0	0	0	0	0	0	0%
					U	0	U		U	U	U	U	0	
Graduates - Employed in Field:	0	0	0	0	_	<u> </u>	-						U	0%
EMPLOYMENT RATE	0%	0%	0%	0%	0%	0%	0%	0%	0%	0%	0%	0%		0%
Graduates - Unrelated Occupation:	0	0	0	0									0	0%
Graduates - Unemployed:	0	0	0	0									0	0%
Graduates - Unknown:	0	0	0	0									0	0%
Non-Graduated Students Who Obtained Training Related Employment	(1)	0	0	0									0	0%
Employment Rate with Non-Graduated Employed Students	0%	0%	0%	0%	0%	0%	0%	0%	0%	0%	0%	0%		0%
	l IC	NSURF	/ CFRT	TFICAT	ION FY	(ΔΜΤΝΔ	TION	PASS RA	TES CH	ART				
Licensure / Certification Name:		JUKL	. , CERT		-U.1 L/	~41-1114P		700 KA		raix i				
1. Class Start Date:	07/15	10/15	01/16	04/16										
2. Number of Graduates:	0	0	0	0									0	
3. # of Graduates Taking Exam:	0	0	0	0									0	
4. # of Graduates Passing Exam:	0	0	0	0									0	
5. Percentage of Grads Passing Exam:	0	0	0	0	0	0	0	0	0	0	0	0	0	Avg.
Licensure / Certification Examination Agency Rate:	0	0	0	0									0	0
Cancel												Sa	ve	



291 S. La
Address1: Cienega City: Beverly Hills State: CA Zip: 90211
Blvd.Ste.#500

			GRADI	JATION	AND E	MPLOY	MENT	CHART						
		Yo						late tota	als					
Cancel										✓ Complete		Sa	ive	
Approved Program Title:	Diagnostic	Medical S	Sonography	/										
Program Code:	164													
Credential:	BS					2								
Report Date:	7/2018		Program	Length in I	Months:	2)	36							
Beginning Date:	10/2012		End Date	:			9/2013							
Is this chart for a satellite location? O Yes No Use this chart for a program offered 100% via Distance		O Yes	No)										
as this chart for a program officed 100 % via abstance	Ludcation:	0 103	- 110		ORTIN	IG PERI	OD							
Class Start Date (eg 01/15):	10/12	01/13	04/13	07/13									Total	%
Number Started:	0	0	0	0									0	
Transfers to Another Program:	0	0	0	0		ĺ				Ì			0	0%
Transfers from Another Program:	0	0	0	0									0	0%
Total Starts (+/- Transfers):	0	0	0	0	0	0	0	0	0	0	0	0	0	
Unavailable for Graduation:	0	0	0	0						Ti Ti			0	0%
Students Available For Graduation:	0	0	0	0	0	0	0	0	0	0	0	0	0	0%
Withdrawn/Terminated Students:	0	0	0	0		ĺ							0	0%
Graduates within 150% Program Length:	0	0	0	0	0	0	0	0	0	0	0	0	0	0%
GRADUATION RATE	-	0%	0%	0%	0%	0%	0%	0%	0%	0%	0%	0%		0%
	0	0	0	0									0	0%
Graduates - Further Education:										1				
Graduates - Unavailable for Employment:	0	0	0	0									0	0%
Graduates - Available for Employment:	0	0	0	0	0	0	0	0	0	0	0	0	0	0%
Graduates - Employed in Field:	0	0	0	0									0	0%
EMPLOYMENT RATE	0%	0%	0%	0%	0%	0%	0%	0%	0%	0%	0%	0%		0%
Graduates - Unrelated Occupation:	0	0	0	0									0	0%
Graduates - Unemployed:	0	0	0	0									0	0%
Graduates - Unknown:	0	0	0	0					Ĭ				0	0%
Non-Graduated Students Who Obtained Training Related Employment	(1)	0	0	0									0	0%
Employment Rate with Non-Graduated Employed Students	0%	0%	0%	0%	0%	0%	0%	0%	0%	0%	0%	0%		0%
	LTCE	NSURF	· / CFRT	TETCAT	TON F	(ΔΜΤΝΔ	TION	PASS RA	TES CH	ΔRT				
Licensure / Certification Name:		JJINL	, 		/				011					
1. Class Start Date:	10/12	01/13	04/13	07/13										
2. Number of Graduates:	0	0	0	0					ļ				0	\bot
3. # of Graduates Taking Exam:	0	0	0	0									0	
4. # of Graduates Passing Exam:	0	0	0	0									0	
5. Percentage of Grads Passing Exam:	0	0	0	0	0	0	0	0	0	0	0	0	0	Avg.
Licensure / Certification Examination Agency Rate:	0	0	0	0									0	0
Cancel												Sa	ive	



291 S. La
Address1: Cienega City: Beverly Hills State: CA Zip: 90211
Blvd.Ste.#500

			GRADI	JATION	AND	EMPLO'	MENT (CHART						
		Yo	u must	SAVE t	he G&l	form t	o calcu	late tot	als					
Cancel										☑ Complet	e	Sa	ve	
Approved Program Title:	RN to BSI	V												
Program Code:	1799													
Credential:	BSN													
Report Date:	7/2018		Program	Length in I	Months:	②	18							
Beginning Date:	1/2015		End Date	:			12/2015	5						
Is this chart for a satellite location? $ igcirc$ Yes $ ullet$ No $ ullet$			<u> </u>	١										
is this chart for a program offered 100% via Distance I	Education?	O Yes	No		PORTI	NG PER	IOD							
Class Start Date (eg 01/15):	01/15	04/15	07/15	10/15									Total	%
Number Started:	0	0	0	0									0	
Transfers to Another Program:	0	0	0	0									0	0%
Fransfers from Another Program:	0	0	0	0									0	0%
Total Starts (+/- Transfers):	0	0	0	0	0	0	0	0	0	0	0	0	0	
Jnavailable for Graduation: 🥝	0	0	0	0									0	0%
Students Available For Graduation:	0	0	0	0	0	0	0	0	0	0	0	0	0	0%
Withdrawn/Terminated Students:	0	0	0	0									0	0%
Graduates within 150% Program Length:	0	0	0	0	0	0	0	0	0	0	0	0	0	0%
GRADUATION RATE	0%	0%	0%	0%	0%	0%	0%	0%	0%	0%	0%	0%		0%
Graduates - Further Education:	0	0	0	0									0	0%
Graduates - Unavailable for Employment:	0	0	0	0									0	0%
Graduates - Available for Employment:	o	o	o	0	0	0	0	0	0	0	o	0	0	0%
Graduates - Employed in Field:	0	0	0	0									0	0%
EMPLOYMENT RATE	0%	0%	0%	0%	0%	0%	0%	0%	0%	0%	0%	0%		0%
Graduates - Unrelated Occupation:	0	0	0	0									0	0%
Graduates - Unemployed:	0	0	0	0									0	0%
Graduates - Unknown:	0	0	0	0								i i	0	0%
Non-Graduated Students Who Obtained Training Related Employment		0	0	0									0	0%
Employment Rate with Non-Graduated Employed Students	0%	0%	0%	0%	0%	0%	0%	0%	0%	0%	0%	0%		0%
			/ CERT					DASC D	TEC CL	IADT				
icensure / Certification Name:	1101	130KE	. / CLKI	II ICAI	LOIT E		TION F	AJJ KA	TILS CI	iAIX I				
. Class Start Date:	01/15	04/15	07/15	10/15										
2. Number of Graduates:	0	0	0	0									0	
3. # of Graduates Taking Exam:	0	0	0	0									0	
4. # of Graduates Passing Exam:	0	0	0	0									0	
5. Percentage of Grads Passing Exam:		0	0	0	0	0	0	0	0	0	0	0	0	Avg
Licensure / Certification Examination Agency Rate:	0	0	0	0									0	0
Cancel												Sa	ve	

1 of 1 10/8/2018, 7:14 PM



291 S. La
Address1: Cienega City: Beverly Hills State: CA Zp: 90211

			GRAD	UATION	I AND	EMPLO'	YMENT	CHART						
		Yo	u must	SAVE t	he G&	E form 1	o calcu	late tot	als					
Cancel										✓ Complet	te	Sa	ve	
Approved Program Title:	Diagnostic	Cardiovas	scular Son	ography										
Program Code:	199													
Credential:	BS													
Report Date:	7/2018		Program	Length in I	Months:	?	36							
Beginning Date:	10/2012		End Date	:			9/2013							
is this chart for a satellite location? ○Yes ⑥ No 🥹														
Is this chart for a program offered 100% via Distance I	Education?	O Yes	No		PORTI	NG PER	IOD							
Class Start Date (eg 01/15):	10/12	01/13	04/13	07/13									Total	%
Number Started:	0	0	0	0									0	
Transfers to Another Program:	0	0	0	0									0	0%
Transfers from Another Program:	0	0	0	0									0	0%
Total Starts (+/- Transfers):	0	0	0	0	0	0	0	0	0	0	0	0	0	
Unavailable for Graduation:	0	0	0	0									0	0%
Students Available For Graduation:	0	0	0	0	0	0	0	0	0	0	0	0	0	0%
Withdrawn/Terminated Students:	0	0	0	0									0	0%
Graduates within 150% Program Length:	0	0	0	0	0	0	0	0	0	0	0	0	0	0%
GRADUATION RATE		0%	0%	0%	0%	0%	0%	0%	0%	0%	0%	0%		0%
<u> </u>	0	0	0	0		i							0	0%
Graduates - Further Education:														
Graduates - Unavailable for Employment: 💜	0	0	0	0									0	0%
Graduates - Available for Employment:	0	0	0	0	0	0	0	0	0	0	0	0	0	0%
Graduates - Employed in Field:	0	0	0	0									0	0%
EMPLOYMENT RATE	0%	0%	0%	0%	0%	0%	0%	0%	0%	0%	0%	0%		0%
Graduates - Unrelated Occupation:	0	0	0	0									0	0%
Graduates - Unemployed:	0	0	0	0									0	0%
Graduates - Unknown:	0	0	0	0									0	0%
Non-Graduated Students Who Obtained Training Related Employment		0	0	0									0	0%
Employment Rate with Non-Graduated Employed Students	0%	0%	0%	0%	0%	0%	0%	0%	0%	0%	0%	0%		0%
	ı		ı	IL							1	I	I	
	LICE	NSURE	/ CERT	IFICAT	ION E	XAMIN	ATION	PASS RA	ATES CH	IART				
icensure / Certification Name:					1									
. Class Start Date:	10/12	01/13	04/13	07/13										_
. Number of Graduates:	0	0	0	0							_		0	_
3. # of Graduates Taking Exam:	0	0	0	0									0	
4. # of Graduates Passing Exam:	0	0	0	0									0	
5. Percentage of Grads Passing Exam:	0	0	0	0	0	0	0	0	0	0	0	0	0	Avg
icensure / Certification Examination Agency Rate:	0	0	0	0									0	0
Cancel												Sa	ve	



Annual Report: 2018 School Number: 072401 School Name: West Coast Ultrasound Report Status: Status:

3700 E. Inland

Address1: Empire City: Ontario State: CA Zip: 91764

Blvd. Ste. 235

GRADUATION AND EMPLOYMENT CHART You must SAVE the G&E form to calculate totals Cancel ✓ Complete Save Approved Program Title: Cardiovascular Sonography 164 Program Code: Credential: AAS 7/2018 18 Report Date: Program Length in Months: Beginning Date: 1/2015 12/2015 Is this chart for a satellite location? OYes
No Is this chart for a program offered 100% via Distance Education? 🔾 Yes 🌘 No 🖞 REPORTING PERIOD 01/15 04/15 07/15 10/15 Class Start Date (eg 01/15): Total % Number Started: 11 11 0 0 0 0% Transfers to Another Program: 0 O Transfers from Another Program: 0 0 0 0 O 0% 9 35 Total Starts (+/- Transfers): 11 11 0 0 0 0 0 0 0 0 0 0 0 0 0% Unavailable for Graduation: 🤎 9 Students Available For Graduation: 11 4 11 0 0 0 0 0 0 0 35 100% Withdrawn/Terminated Students: 4 7 1 5 17 49% 3 6 18 **51**% Graduates within 150% Program Length: 0 0 0 0 0% 0% **GRADUATION RATE 56%** 36% 75% 55% 0% 0% 0% 0% 0% 0% **51**% 0 0 0 6% 1 1 Graduates - Further Education: 0 1 0 0 6% Graduates - Unavailable for Employment: 🤎 Graduates - Available for Employment: 2 6 0 0 0 0 0 0 16 89% 75% Graduates - Employed in Field: 2 3 12 EMPLOYMENT RATE 100% 100% 67% **50**% 0% 0% 0% 0% 0% 0% 0% **75**% Graduates - Unrelated Occupation: 0 0 0 Graduates - Unemployed: 0 0 3 25% Graduates - Unknown: 0 0 0 O 0% Non-Graduated Students Who Obtained 0 0% Training Related Employment Employment Rate with 100% 100% 67% **50**% **75**% 0% 0% 0% 0% 0% 0% 0% Non-Graduated Employed Students LICENSURE / CERTIFICATION EXAMINATION PASS RATES CHART Licensure / Certification Name: 1. Class Start Date: 01/15 04/15 07/15 10/15 2. Number of Graduates: 18 4 6 3. # of Graduates Taking Exam: 0 0 0 0 0 0 0 4. # of Graduates Passing Exam: 0 0 5. Percentage of Grads Passing Exam: 0 0 0 0 0 0 0 0 0 0 0 Avg. 0 0 0 0 0 Licensure / Certification Examination Agency Rate: 0

1 of 2 10/10/2018, 1:03 PM

Cancel		Save
--------	--	------



3700 E. Inland

Address1: Empire City: Ontario State: CA Zip: 91764

Blvd. Ste. 235

						EMPLO'								
		Yo	u must	SAVE t	he G&	E form	to calcu	ılate tot	als		î			
Cancel										☑ Complete	2		Save	3
Approved Program Title:		Medical S	Sonography	/										
Program Code:	164													
Credential:	AAS													
Report Date:	7/2018		Program	Length in	Months:	()	18							
Beginning Date:	1/2015		End Date	End Date:			12/201	.5						
Is this chart for a satellite location? OYes No														
Is this chart for a program offered 100% via Distance E	Education?	OYes	No											
	-			REI	PORTI	NG PER	IOD							
Class Start Date (eg 01/15):	01/15	04/15	07/15	10/15									Total	%
Number Started:	29	23	20	38									110	
Transfers to Another Program:	0	0	0	0									0	0%
Transfers from Another Program:	0	0	0	0									0	0%
Total Starts (+/- Transfers):	29	23	20	38	0	0	0	0	0	0	0	0	110	
Unavailable for Graduation:	0	0	0	0									0	0%
Students Available For Graduation:	29	23	20	38	0	0	0	0	0	0	0	0	110	100%
Withdrawn/Terminated Students:	10	9	5	15									39	35%
Graduates within 150% Program Length:	19	14	15	23	0	0	0	0	0	0	0	0	71	65%
GRADUATION RATE	66%	61%	75%	61%	0%	0%	0%	0%	0%	0%	0%	0%		65%
Graduates - Further Education:	1	4	0	0									5	7%
Graduates - Unavailable for Employment: 🤎	4	2	1	4									11	15%
Graduates - Available for Employment:	14	8	14	19	0	0	0	0	0	0	0	0	55	77%
Graduates - Employed in Field:	13	8	12	8									41	75%
EMPLOYMENT RATE			86%		0	0	0	0	0	0	0	0		
				42%	0%	0%	0%	0%	0%	0%	0%	0%		75%
Graduates - Unrelated Occupation:	0	0	0	0	<u> </u>								0	0%
Graduates - Unemployed:	1	0	2	11			_						14	25%
Graduates - Unknown:	0	0	0	0									0	0%
Non-Graduated Students Who Obtained Training Related Employment	0	0	0	0									0	0%
Employment Rate with Non-Graduated Employed Students	93%	100%	86%	42%	0%	0%	0%	0%	0%	0%	0%	0%		75 %
	,	-NG: := -		TPT 0.1-	TO:-	VAL	A TTO:	D465 5	TEC 6:	14 D.T.				
Licensure / Contification Name:	LICE	ENSURE	: / CERT	THICAT	TON E	XAMIN	AIION	PASS RA	AIES CH	1AK ſ				
Licensure / Certification Name: 1. Class Start Date:	01/15	04/15	07/15	10/15	1						T .			
2. Number of Graduates:		14		23							-		71	-
3. # of Graduates Taking Exam:	0	0	0	0									0	
4. # of Graduates Passing Exam:	0	0	0	0									0	1
Sidddatoo i doorig Endilli	١٠	٦	۲		<u> </u>									
5. Percentage of Grads Passing Exam:	0	0	0	0	0	0	0	0	0	0	0	0	0	Avg.

Cancel		Save



3700 E. Inland

Address1: Empire City: Ontario State: CA Zip: 91764

Blvd. Ste. 235

		Yo				EMPLO		late tot	als					
Cancel										☑ Comple	te		Save	
Approved Program Title:	Magnetic	Magnetic Resonance Imaging												
Program Code:	170	170												
Credential:	AAS	AAS												
Report Date:	7/2018		Program Length in Months: 49											
Beginning Date:	1/2015		End Date	End Date:				5						
Is this chart for a satellite location? 🔾 Yes 🌘 No 🥝)													
Is this chart for a program offered 100% via Distance E	Education?	O Yes	No											
				REF	PORTI	NG PER	IOD							
Class Start Date (eg 01/15):	01/15	04/15	07/15	10/15									Total	%
Number Started:	3	4	3	6									16	
Transfers to Another Program:	0	0	0	0									0	0%
Transfers from Another Program:	0	0	0	0						ĺ			0	0%
Total Starts (+/-Transfers):	3	4	3	6	0	0	0	0	0	0	0	0	16	
Unavailable for Graduation:	0	0	0	0									0	0%
Students Available For Graduation:	3	4	3	6	0	0	0	0	0	0	0	0	16	100%
Withdrawn/Terminated Students:	1	1	2	4									8	50%
Graduates within 150% Program Length:	2	3	1	2	0	0	0	0	0	0	0	0	8	50%
GRADUATION RATE	67%	75 %	33%	33%	0%	0%	0%	0%	0%	0%	0%	0%	6	50%
Graduates - Further Education:	0	0	0	0									o	0%
Graduates - Unavailable for Employment: 🤎	0	0	0	0									0	0%
Graduates - Available for Employment:	2	3	1	2	0	0	0	0	0	0	0	0	8	100%
Graduates - Employed in Field:	2	3	0	2									7	88%
EMPLOYMENT RATE	100%	100%	0%	100%	0%	0%	0%	0%	0%	0%	0%	0%	6	88%
Graduates - Unrelated Occupation:	0	0	0	0					Ĭ				0	0%
Graduates - Unemployed:	0	0	1	0					ĺ				1	13%
Graduates - Unknown:	0	0	0	0		İ							0	0%
Non-Graduated Students Who Obtained Training Related Employment		0	0	0									0	0%
Employment Rate with Non-Graduated Employed Students	100%	100%	0%	100%	0%	0%	0%	0%	0%	0%	0%	0%	6	88%
	LICI	NSURE	/ CERT	IFICAT	ION E	XAMIN	ATION	PASS RA	ATES CH	IART				
Licensure / Certification Name:														
1. Class Start Date:	01/15	04/15	07/15	10/15										
2. Number of Graduates:	2	3	1	2									8	
3. # of Graduates Taking Exam:	0	0	0	0									0	
4. # of Graduates Passing Exam:	0	0	0	0									0	
5. Percentage of Grads Passing Exam:	0	0	0	0	0	0	0	0	0	0	0	0	0	Avg
Licensure / Certification Examination Agency Rate:	lo	0	lo	0									0	0

Cancel		Save



School Number: 072401 School Name: Ultrasound Institute Annual Report Status: Annual Report: 2018 Submitted

3700 E. Inland

Address1: **Empire** City: Ontario State: CA 91764 Zip: Blvd. Ste.

235

						EMPLO'								
		Yo	u must	SAVE t	he G&	E form	to calcu	late tot	als		_			
Cancel										☑ Complet	te		Save	
Approved Program Title:	Vocationa	I Nursing												
Program Code:	1715													
Credential:	Diploma													
Report Date:	7/2018	Program Length in Months:				15								
Beginning Date:	6/2015		End Date:				5/2016	i						
Is this chart for a satellite location? ○Yes ● No 🥝			<u> </u>	\										
Is this chart for a program offered 100% via Distance E	ducation?	O Yes	No ✓		PORTI	NG PER	IOD							
Class Start Date (eg 01/15):	07/15	10/15	01/16	04/16									Total	%
Number Started:	0	26	19	19									64	
Transfers to Another Program:	0	0	0	0									0	0%
Transfers from Another Program:	0	0	0	0									0	0%
Total Starts (+/- Transfers):	0	26	19	19	0	0	0	0	0	0	0	0	64	
Unavailable for Graduation:	0	0	0	0									0	0%
Students Available For Graduation:	0	26	19	19	0	0	0	0	0	0	0	0	64	100%
Withdrawn/Terminated Students:	0	12	11	9									32	50%
Graduates within 150% Program Length:	0	14	8	10	0	0	0	0	0	0	0	0	32	50%
GRADUATION RATE	0%	54%	42%	53%	0%	0%	0%	0%	0%	0%	0%	0%		50%
Graduates - Further Education:	0	0	0	0									0	0%
Graduates - Unavailable for Employment: 🥝	0	0	0	0						i			0	0%
Graduates - Onavailable for Employment:	0	14	8	10	0	0	0	0	0	0	0	0	32	100%
Graduates - Employed in Field:	0	10	6	8							7		24	75%
EMPLOYMENT RATE		71%	75%	80%	0%	0%	0%	0%	0%	0%	0%	0%		75%
					0%	U%	0%	U%	U%	0%	0%	U %	_	
Graduates - Unrelated Occupation:	0	0	0	0									0	0%
Graduates - Unemployed:	0	4	2	2									8	25%
Graduates - Unknown:	0	0	0	0									0	0%
Non-Graduated Students Who Obtained Training Related Employment	0	0	0	0									0	0%
Employment Rate with Non-Graduated Employed Students	0%	71%	75%	80%	0%	0%	0%	0%	0%	0%	0%	0%		75%
	LICI	ENSURE	/ CERT	IFICAT	ION E	XAMIN	ATION	PASS RA	ATES CH	HART				
icensure / Certification Name:	BPVNT													
1. Class Start Date:	07/15	10/15	01/16	04/16										
2. Number of Graduates:	0	14	8	10									32	
3. # of Graduates Taking Exam:	0	10	8	10									28	
4. # of Graduates Passing Exam:	0	10	7	9									26	
5. Percentage of Grads Passing Exam:	0	100	88	90	0	0	0	0	0	0	0	0	93	Avg
Licensure / Certification Examination Agency Rate:	0	0	0	0									0	0

1 of 2 10/10/2018, 1:08 PM

Cancel			Save



3700 E. Inland

Address1: Empire City: Ontario State: CA Zip: 91764 Blvd. Ste.

235

						EMPLO								
	1	Yo	u must	SAVE t	he G&	E form t	o calcu	late tota	ils					_
Cancel									I	☑ Complet	е		Save	
Approved Program Title:	Pediatric (Cardiac Ult	rasound &	Congenita	al Heart [Disease (Pl	ED Echo)							
Program Code:	170		<u> </u>											
Credential:	Diploma								1					
Report Date:	7/2018		Program	Length in	Months:	②	9							
Beginning Date:	3/2016		End Date:			2/2017								
Is this chart for a satellite location? OYes No														
Is this chart for a program offered 100% via Distance E	Education?	O Yes)										
					PORTI	NG PER	IOD							
Class Start Date (eg 01/15):	04/16	07/16	10/16	01/17									Total	%
Number Started:	6	0	0	0									6	
Transfers to Another Program:	0	0	0	0									0	0%
Transfers from Another Program:	0	0	0	0									0	0%
Total Starts (+/- Transfers):	6	0	0	0	0	0	0	0	0	0	0	0	6	
Unavailable for Graduation:	0	0	0	0									0	0%
Students Available For Graduation:	6	0	0	0	0	0	0	0	0	0	0	0	6	100%
Withdrawn/Terminated Students:	0	0	0	0									0	0%
Graduates within 150% Program Length:	6	0	0	0	0	0	0	0	0	0	0	0	6	100%
GRADUATION RATE	100%	0%	0%	0%	0%	0%	0%	0%	0%	0%	0%	0%		100%
Graduates - Further Education:	1	0	0	0									1	17%
Graduates - Unavailable for Employment: 🥹	0	0	0	0									o	0%
Graduates - Oriavallable for Employment:	5	0	0	0	0	0	0	0	0	0	0	0	5	83%
Graduates - Employed in Field:	4	0	0	0									4	80%
EMPLOYMENT RATE			<u> </u>											_
		0%	0%	0%	0%	0%	0%	0%	0%	0%	0%	0%		80%
Graduates - Unrelated Occupation:	0	0	0	0							<u> </u>		0	0%
Graduates - Unemployed:	1	0	0	0									1	20%
Graduates - Unknown:	0	0	0	0									0	0%
Non-Graduated Students Who Obtained Training Related Employment	0	0	0	0									0	0%
Employment Rate with Non-Graduated Employed Students	80%	0%	0%	0%	0%	0%	0%	0%	0%	0%	0%	0%		80%
	LTC	ENCUE	/ CEP	TETOAT	TONE	V A B4TB1	TTON '	PASS RA	TEC C'	IADT				
Licensure / Certification Name:	110	LINSUKE	. / CEKI	ILICAI	TON E	VALITIAN	411OIA	AJJ KA	I ES CH	IARI				
Class Start Date:	04/16	07/16	10/16	01/17										
2. Number of Graduates:	6	0	0	0									6	
3. # of Graduates Taking Exam:	0	0	0	0									0	
4. # of Graduates Passing Exam:	0	0	0	0									0	
5. Percentage of Grads Passing Exam:	0	0	0	0	0	0	0	0	0	0	0	0	0	Avg
		0	0	0										0

Cancel		Save



Annual Report: 2018 School Number: 072401 School Name: West Coast Ultrasound Report Status: Status:

3700 E. Inland

Address1: Empire City: Ontario State: CA Zip: 91764

Blvd. Ste. 235

GRADUATION AND EMPLOYMENT CHART You must SAVE the G&E form to calculate totals Cancel ✓ Complete Save Approved Program Title: Magnetic Resonance Imaging (Short) 170 Program Code: Credential: Diploma Report Date: 7/2018 Program Length in Months: Beginning Date: 3/2016 2/2017 Is this chart for a satellite location? OYes
No Is this chart for a program offered 100% via Distance Education? 🔾 Yes 🌘 No 🖞 REPORTING PERIOD 04/16 07/16 10/16 01/17 % Class Start Date (eg 01/15): Total Number Started: 0 0 0 0% Transfers to Another Program: n O Transfers from Another Program: 0 0 0 0 O 0% 0 5 0 1 Total Starts (+/- Transfers): 0 0 0 0 0 0 0 6 0 0 0 0 0 0% Unavailable for Graduation: 🤎 0 Students Available For Graduation: 5 0 1 0 0 0 0 0 0 0 6 100% Withdrawn/Terminated Students: 0 0 0 0 0 0% 0 O 1 6 100% Graduates within 150% Program Length: 0 0 0 0 100% 0% 0% 0% **GRADUATION RATE 0%** 0% 100% 0% 0% 0% 0% 0% 100% 0 0 0 0 0 0% Graduates - Further Education: 0 0 0 0 Graduates - Unavailable for Employment: 🤎 Graduates - Available for Employment: 0 5 1 0 0 0 0 0 0 6 100% 0 Graduates - Employed in Field: 5 0 1 100% **EMPLOYMENT RATE 0%** 100% 0% 100% 0% 0% 0% 0% 0% 0% 0% 100% 0 Graduates - Unrelated Occupation: 0 0 0 Graduates - Unemployed: 0 0 n 0 0% Graduates - Unknown: 0 0 0 O 0% Non-Graduated Students Who Obtained 0 0 0% 0 Training Related Employment Employment Rate with 0% 100% 100% 0% 0% 0% 0% 0% 0% 0% 100% Non-Graduated Employed Students LICENSURE / CERTIFICATION EXAMINATION PASS RATES CHART Licensure / Certification Name: 1. Class Start Date: 04/16 07/16 10/16 01/17 2. Number of Graduates: 5 1 3. # of Graduates Taking Exam: 0 0 0 0 0 0 0 0 4. # of Graduates Passing Exam: 0 5. Percentage of Grads Passing Exam: 0 0 0 0 0 0 0 0 0 0 0 Avg. 0 0 0 0 0 Licensure / Certification Examination Agency Rate: 0

1 of 2 10/10/2018, 1:06 PM

Cancel		Save



Annual Report: 2018 School Number: 072401 School Name: West Coast Ultrasound Report Status: Status:

3700 E. Inland

Address1: Empire City: Ontario State: CA Zip: 91764

Blvd. Ste. 235

GRADUATION AND EMPLOYMENT CHART You must SAVE the G&E form to calculate totals Cancel ✓ Complete Save Approved Program Title: Magnetic Resonance Imaging (Long) 170 Program Code: Credential: Diploma 15 Report Date: 7/2018 Program Length in Months: Beginning Date: 6/2015 5/2016 Is this chart for a satellite location? OYes
No Is this chart for a program offered 100% via Distance Education? O Yes

No REPORTING PERIOD 07/15 10/15 01/16 04/16 Class Start Date (eg 01/15): Total % Number Started: 0 0 0 0 0% Transfers to Another Program: n O Transfers from Another Program: 0 0 0 0 O 0% Total Starts (+/- Transfers): 0 0 0 0 0 0 0 0 0 0 0 0 0 0 0 0 0% Unavailable for Graduation: 🤎 0 Students Available For Graduation: 0 0 0 0 0 0 0 0 0 0 0 0% Withdrawn/Terminated Students: 0 0 0 0 0 0% 0 0 0 0 0% Graduates within 150% Program Length: 0 0 0 0 0 0% 0% 0% 0% **GRADUATION RATE 0%** 0% 0% 0% 0% 0% 0% 0% 0% 0 0 0 0 0 0% Graduates - Further Education: 0 0 0 0 0% Graduates - Unavailable for Employment: 🤎 Graduates - Available for Employment: 0 0 0 0 0 0 0 0 0 0 0 0% 0 0% Graduates - Employed in Field: 0 0 0 **EMPLOYMENT RATE 0%** 0% 0% 0% 0% 0% 0% 0% 0% 0% 0% 0% 0 0% Graduates - Unrelated Occupation: 0 0 0 Graduates - Unemployed: 0 n n 0 0 0% 0 Graduates - Unknown: 0 0 0 0% Non-Graduated Students Who Obtained 0 0 0% 0 Training Related Employment Employment Rate with 0% 0% 0% 0% 0% 0% 0% 0% 0% 0% 0% Non-Graduated Employed Students LICENSURE / CERTIFICATION EXAMINATION PASS RATES CHART Licensure / Certification Name: 1. Class Start Date: 07/15 10/15 01/16 04/16 2. Number of Graduates: 0 0 0 3. # of Graduates Taking Exam: 0 0 0 0 0 0 0 4. # of Graduates Passing Exam: 0 0 0 5. Percentage of Grads Passing Exam: 0 0 0 0 0 0 0 0 0 0 0 0 Avg. 0 0 0 0 0 0 Licensure / Certification Examination Agency Rate:

1 of 2 10/10/2018, 1:06 PM

Cancel		Save



3700 E. Inland

Address1: Empire City: Ontario State: CA Zip: 91764

Blvd. Ste. 235

		V				EMPLO\		late tota	ıle					
		10	u must	SAVE U	ie Ga	E IOIIII (o carcu	nate tota					c	
Cancel										☑ Complete	:		Save	
Approved Program Title:		c Medical S	Sonography	/							ļ			
Program Code:	164													
Credential:	BS													
Report Date:	7/2018		Program	Length in I	Months:	()	36							
Beginning Date:	10/2012		End Date	:			9/2013							
Is this chart for a satellite location? OYes No)													
Is this chart for a program offered 100% via Distance E		OYes)										
	1				ORTI	NG PER	IOD							
Class Start Date (eg 01/15):	10/12	01/13	04/13	07/13									Total	%
Number Started:	0	0	0	0									0	
Transfers to Another Program:	0	0	0	0		Ì			ĺ				0	0%
Transfers from Another Program:	0	0	0	0									0	0%
Total Starts (+/- Transfers):	0	0	0	0	0	0	0	0	0	0	0	0	0	
Unavailable for Graduation:	0	0	0	0									0	0%
Students Available For Graduation:	0	0	0	0	0	0	0	0	0	0	0	0	0	0%
Withdrawn/Terminated Students:	0	0	0	0	ĺ								0	0%
Graduates within 150% Program Length:	0	0	0	0	0	0	0	0	0	0	0	0	0	0%
GRADUATION RATE	0%	0%	0%	0%	0%	0%	0%	0%	0%	0%	0%	0%		0%
Graduates - Further Education:	0	0	0	0									0	0%
	0	0	0	0									0	0%
Gradates Gravanable for Employment.	0	0	0	0	0	0	0	0	0	0	0	0	0	0%
Graduates - Available for Employment:			1		ĮU	U	U	U	U	U	U	U		
Graduates - Employed in Field:	0	0	0	0									0	0%
EMPLOYMENT RATE	0%	0%	0%	0%	0%	0%	0%	0%	0%	0%	0%	0%		0%
Graduates - Unrelated Occupation:	0	0	0	0									0	0%
Graduates - Unemployed:	0	0	0	0									0	0%
Graduates - Unknown:	0	0	0	0									0	0%
Non-Graduated Students Who Obtained Training Related Employment	0	0	0	0									0	0%
Employment Rate with Non-Graduated Employed Students	0%	0%	0%	0%	0%	0%	0%	0%	0%	0%	0%	0%		0%
	LIC	ENCLIPE	: / CEPT	TETCAT	TON 5	V A B4TB1	TTON	PASS RA	TEC C'	IADT				
Licensure / Certification Name:		LINSUKE	. / CERI	TLICAL	TON E	VWITITIA	.11014	AJJ KA	LJCF	IANI				
Class Start Date:	10/12	01/13	04/13	07/13					T		1			
2. Number of Graduates:	0	0	0	0									0	
3. # of Graduates Taking Exam:	0	0	0	0					ĺ				0	
4. # of Graduates Passing Exam:	0	0	0	0									0	
5. Percentage of Grads Passing Exam:	0	0	0	0	0	0	0	0	0	0	0	0	0	Avg
					,		- 11							

Cancel		Save




3700 E. Inland

Address1: Empire City: Ontario State: CA Zip: 91764 Blvd. Ste.

235

						EMPLO'								
		Yo	u must	SAVE t	he G&	E form	o calcu	late tot	als					
Cancel										☑ Comple	te	Sa	ave	
Approved Program Title:	RN to BS	N							.,,					
Program Code:	1799													
Credential:	BSN													
Report Date:	7/2018		Program Length in Months: 18											
Beginning Date:	1/2015	1/2015 End		:			12/201	5						
Is this chart for a satellite location? OYes No)													
Is this chart for a program offered 100% via Distance	Education?	Yes	No		OPTI	NG PER	TOD							
Class Start Date (eg 01/15):	01/15	04/15	07/15	7		ING TER							Total	%
Number Started:	0	0	0	0									0	
Transfers to Another Program:	0	0	0	0									0	0%
Transfers from Another Program:	0	0	0	0									0	0%
Total Starts (+/- Transfers):	0	0	0	0	0	0	0	0	0	0	0	0	0	
	0	0	0	0									0	0%
Unavailable for Graduation: Students Available For Graduation:	0	0	0	0	0	0	0	0	0	0	0	0	0	0%
Withdrawn/Terminated Students:	0	0	0	0									0	0%
Graduates within 150% Program Length:	0	0	0	0	0	0	0	0	0	0	0	0	0	0%
GRADUATION RATE	-	0%	0%	0%	0%	0%	0%	0%	0%	0%	0%	0%		0%
Graduates - Further Education:	0	0	0	0									0	0%
Gradates Turner Eddeaton:														
Graduates - Unavailable for Employment: 🤎	0	0	0	0									0	0%
Graduates - Available for Employment:	0	0	0	0	0	0	0	0	0	0	0	0	0	0%
Graduates - Employed in Field:	0	0	0	0									0	0%
EMPLOYMENT RATE	0%	0%	0%	0%	0%	0%	0%	0%	0%	0%	0%	0%		0%
Graduates - Unrelated Occupation:	0	0	0	0									0	0%
Graduates - Unemployed:	0	0	0	0									0	0%
Graduates - Unknown:	0	0	0	0									0	0%
Non-Graduated Students Who Obtained Training Related Employment		0	0	0									0	0%
Employment Rate with Non-Graduated Employed Students	0%	0%	0%	0%	0%	0%	0%	0%	0%	0%	0%	0%		0%
	LIC	ENSURE	/ CER1	TIFICAT	ION E	XAMIN	ATION	PASS R	ATES CH	HART				
Licensure / Certification Name:		1		1										1
1. Class Start Date:	01/15	04/15	07/15	10/15					-					
2. Number of Graduates:	0	0	0	0	_								0	
3. # of Graduates Taking Exam:	0	0	0	0										
4. # of Graduates Passing Exam:	0	0	0	0									0	
5. Percentage of Grads Passing Exam:	0	0	0	0	0	0	0	0	0	0	0	0	0	Avg
Licensure / Certification Examination Agency Rate:	0	0	0	0									0	0

Cancel		Save



3700 E. Inland

Address1: Empire City: Ontario State: CA Zip: 91764 Blvd. Ste.

235

						EMPLO'								
		Yo	u must	SAVE t	he G&	E form	to calcu	ılate tot	als					
Cancel		☑ Complete							te	S	ave			
		iagnostic Cardiovascular Sonography												
Program Code: Credential:	164 BS													
		18 Program Length in Months: 2 36												
Report Date:	7/2018		Program	Length in	Months:	•	36		_					
Beginning Date:	10/2012		End Date:			9/2013	3							
Is this chart for a satellite location? ○Yes			<u> </u>	N										
Is this chart for a program offered 100% via Distance E	Education?	O Yes	No		PORTI	NG PER	IOD							
Class Start Date (eg 01/15):	10/12	01/13	04/13	07/13									Total	%
Number Started:	0	0	0	0	<u> </u>								0	
Transfers to Another Program:	0	0	0	0									0	0%
Transfers from Another Program:	0	0	0	0		İ				İ			0	0%
Total Starts (+/- Transfers):	0	0	0	0	0	0	0	0	0	0	0	0	0	
Unavailable for Graduation:	0	0	0	0									0	0%
Students Available For Graduation:	0	0	0	0	0	0	0	0	0	0	0	0	0	0%
Withdrawn/Terminated Students:	0	0	0	0									0	0%
Graduates within 150% Program Length:	0	0	0	0	0	0	0	0	0	0	0	0	0	0%
GRADUATION RATE	0%	0%	0%	0%	0%	0%	0%	0%	0%	0%	0%	0%		0%
Graduates - Further Education:	0	0	0	0									0	0%
Graduates - Unavailable for Employment: 🥙	0	0	0	0									0	0%
Graduates - Available for Employment:	0	0	0	0	0	0	0	0	0	0	0	0	0	0%
Graduates - Employed in Field:	0	0	0	0	ĺ								0	0%
EMPLOYMENT RATE	0%	0%	0%	0%	0%	0%	0%	0%	0%	0%	0%	0%		0%
Graduates - Unrelated Occupation:	0	0	0	0									0	0%
Graduates - Unemployed:	0	0	0	0									0	0%
Graduates - Unknown:	0	0	0	0									0	0%
Non-Graduated Students Who Obtained Training Related Employment	0	0	0	0									0	0%
Employment Rate with Non-Graduated Employed Students	0%	0%	0%	0%	0%	0%	0%	0%	0%	0%	0%	0%		0%
	LIC	ENSURE	/ CER	TIFICAT	TION E	XAMIN	ATION	PASS RA	ATES CH	IART				
Licensure / Certification Name:		,		1										
1. Class Start Date:	10/12	01/13	04/13	07/13	-								0	
	0	0		0	1								0	
3. # of Graduates Taking Exam:	0		0		-									
4. # of Graduates Passing Exam:	0	0	0	0		•			•			0	0	A
5. Percentage of Grads Passing Exam:	0	0	0	0	0	0	0	0	0	0	0	0	0	Av

Cancel		Save



Annual Report: **2018**

School Number: **072243**

School Name: West Coast Ultrasound Institute

Annual Report **Submitted** Status:

4250 E.

Camelback

Camelback Rd., Bldg. K, Ste. 190

City: Phoenix State: AZ

Zip: **85018**

Cardiovas 199 AAS 7/2018			SAVE t	he G&	E form	to calcu	late tot	als				C	
199 AAS	scular Sono	ography										C	_
199 AAS	scular Sono	graphy		☑ Complete Save									
AAS		l	ardiovascular Sonography										
i													
7/2018		<u> </u>										T T	
		Program	Length in I	Months:	9	18							
1/2015			:	12/2015									
)													
Education?	O Yes	No		ORTI	NG PER	IOD							
01/15	04/15	07/15										Total	%
													70
22	14	16	12									64	
0	0	1	2									3	5%
0	0	0	0									0	0%
22	14	15	10	0	0	0	0	0	0	0	0	61	
0	0	0	0									0	0%
22	14	15	10	0	0	0	0	0	0	0	0	61	100%
6	5	2	9									22	36%
16	9	13	1	0	0	0	0	0	0	0	0	39	64%
73%	64%	87%	10%	0%	0%	0%	0%	0%	0%	0%	0%		64%
1	0	3	0									4	10%
0	0	0	0									0	0%
				0	0	0	0	0	0	0	0	35	90%
													83%
				00/	00/	00/	00/	00/	00/	00/	00/		83%
				0%	0%	0%	0%	0%	0%	0%	0%	0	0%
_													17%
							1						0%
U	U	U	U									-	U-70
0	0	0	0									0	0%
67%	89%	100%	100%	0%	0%	0%	0%	0%	0%	0%	0%		83%
LICI	ENSURE	/ CERT	IFICAT	ION E	XAMIN	ATION	PASS RA	ATES CH	ART				
01/15	04/15	07/15	10/15							T .			
												39	-
i		i e											
				<u> </u>									1
										0			A
				Į U	U	U	U	U	U	U	U		Avg.
	01/15 22 0 0 22 0 16 73% 1 0 15 10 67% 0 67%	01/15 04/15 22 14 0 0 0 0 22 14 0 0 22 14 6 5 16 9 73% 64% 1 0 0 0 15 9 10 8 67% 89% 0 0 5 1 0 0 0 0 67% 89% LICENSURE 01/15 04/15 16 9 0 0 0 0 0 0	Education? ○Yes ● No ② 01/15 04/15 07/15 22 14 16 0 0 0 0 0 22 14 15 0 0 0 22 14 15 6 5 2 16 9 13 73% 64% 87% 1 0 3 0 0 0 15 9 10 10 8 10 67% 89% 100% 0 0 0 0 0 0 67% 89% 100% LICENSURE / CERT 01/15 04/15 07/15 16 9 13 0 0 0 0 0 0 0 0 0 0 0	REF 01/15 04/15 07/15 10/15 22 14 16 12 0 0 0 0 22 14 15 10 0 0 0 0 22 14 15 10 6 5 2 9 16 9 13 1 73% 64% 87% 10% 1 0 3 0 0 0 0 0 15 9 10 1 10 8 10 1 67% 89% 100% 100% 0 0 0 0 0 0 0 0 0 0	REPORTI 01/15 04/15 07/15 10/15 22 14 16 12 0 0 0 0 0 22 14 15 10 0 0 0 0 0 22 14 15 10 0 0 0 0 0	Columbia Columbia	Columbia Columbia	Colucation?	Columbia Columbia	Seducation? Yes No No No No No No No N	Columbia Columbia	Seducation?	Columbia Columbia

Cancel		Save



Annual Report: **2018**

School Number: **072243** School Name: West Coast Ultrasound Institute

Annual Report **Submitted** Status:

4250 E.

Camelback

Rd., Bldg. K, Ste. 190 City: Phoenix State: AZ

Zip: **85018**

GRADUATION AND EMPLOYMENT CHART You must SAVE the G&E form to calculate totals Cancel ☑ Complete Approved Program Title: Diagnostic Medical Sonography Program Code: 164 Credential: AAS Report Date: 7/2018 Program Length in Months: 🤎 1/2015 End Date: 12/2015 Beginning Date: Is this chart for a satellite location? ○Yes

No Is this chart for a program offered 100% via Distance Education? OYes

No REPORTING PERIOD Class Start Date (eg 01/15): 01/15 04/15 07/15 10/15 32 40 121 Number Started: 23 26 0 4 0 3 Transfers to Another Program: 6% Transfers from Another Program: 0 0 0 0 0% Total Starts (+/- Transfers): 32 23 23 36 0 0 0 0 0 0 114 0 0 0% 0 0 Unavailable for Graduation: Students Available For Graduation: 32 23 23 36 0 0 0 0 0 0 0 0 114 100% Withdrawn/Terminated Students: 8 26 23% Graduates within 150% Program Length: 25 19 16 28 0 0 0 0 0 0 0 88 **77**% **GRADUATION RATE 78%** 0% 83% 70% **78**% 0% 0% 0% 0% 0% 0% 0% **77**% 0 1 2 5% Graduates - Further Education: 0 0 0 0 0% Graduates - Unavailable for Employment: 🤎 Graduates - Available for Employment: 25 18 15 26 0 84 95% Graduates - Employed in Field: 20 16 11 17 76% **EMPLOYMENT RATE 80%** 89% 0% **73**% 65% 0% 0% 0% 0% 0% 0% 0% 76% 0 0 0 Graduates - Unrelated Occupation: n 0% 5 9 2 Graduates - Unemployed: 20 24% 0 0 0 0 0 0% Non-Graduated Students Who Obtained 0 0 0 0 0 0% **Training Related Employment Employment Rate with** 80% 89% **73**% 65% 0% 0% 0% 0% 0% 0% **76**% Non-Graduated Employed Students LICENSURE / CERTIFICATION EXAMINATION PASS RATES CHART Licensure / Certification Name: 1. Class Start Date: 01/15 04/15 07/15 10/15 2. Number of Graduates: 25 19 16 28 88 3. # of Graduates Taking Exam: 0 0 0 0 0 0 0 4. # of Graduates Passing Exam: 0 0 0 0 5. Percentage of Grads Passing Exam: 0 0 Avg. 0 Licensure / Certification Examination Agency Rate: 0 0 0 0 0

1 of 2 10/10/2018, 1:16 PM

Cancel		Save




Annual Report: 2018 School Number: 072243 School Name: Ultrasound Institute Annual Report Status: Submitted

Address1: Address K, Ste. 190

City: Phoenix State: AZ Zip: 85018

			GRADI	JATION	I AND	EMPLO	MENT	CHART						
		Yo				E form t			als					
Cancel										✓ Complet	e		Save	
Approved Program Title:	Magnetic	Resonanc	e Imaging											
Program Code:	172													
Credential:	AAS													
Report Date:	7/2018		Program	Program Length in Months:				18						
Beginning Date:	1/2015		End Date:		e:			5						
Is this chart for a satellite location? OYes No														
Is this chart for a program offered 100% via Distance	Education?	OYes	No)										
				REI	PORTI	NG PER	IOD							
Class Start Date (eg 01/15):	01/15	04/15	07/15	10/15		Ï							Total	%
Number Started:	1	8	0	0									9	
Transfers to Another Program:	0	0	0	0									0	0%
Transfers from Another Program:	0	0	0	0									0	0%
Total Starts (+/- Transfers):	1	8	0	0	0	0	0	0	0	0	0	0	9	
Unavailable for Graduation:	0	0	0	0									0	0%
Students Available For Graduation:	1	8	0	0	0	0	0	0	0	0	0	0	9	100%
Withdrawn/Terminated Students:	0	0	0	0									0	0%
Graduates within 150% Program Length:	1	8	0	0	0	0	0	0	0	0	0	0	9	100%
GRADUATION RATE	100%	100%	0%	0%	0%	0%	0%	0%	0%	0%	0%	0%		100%
Graduates - Further Education:	0	0	0	0									0	0%
Graduates - Unavailable for Employment:	0	0	0	0									0	0%
Graduates - Available for Employment:	1	8	0	0	0	0	0	0	0	0	0	0	9	100%
Graduates - Employed in Field:	0	8	0	0									8	89%
EMPLOYMENT RATE	0%	100%	0%	0%	0%	0%	0%	0%	0%	0%	0%	0%		89%
Graduates - Unrelated Occupation:	0	0	0	0									0	0%
Graduates - Unemployed:	1	0	0	0	ĺ								1	11%
Graduates - Unknown:	0	0	0	0									0	0%
Non-Graduated Students Who Obtained Training Related Employment		0	0	0									0	0%
Employment Rate with Non-Graduated Employed Students	0%	100%	0%	0%	0%	0%	0%	0%	0%	0%	0%	0%		89%
	1 10	NCUP	/ CEPT	TETCAT	TON	XAMIN	ATTON	DACCE	ATEC CI	JADT				
Licensure / Certification Name:	LIC	INSUKE	/ CEKI	TLICAL	TON E	VAIATIA	411ON	-A35 K/	AIES Ch	IAKÍ				
Class Start Date:	01/15	04/15	07/15	10/15	Ī									
Number of Graduates:	1	8		0	1								9	+
3. # of Graduates Taking Exam:	0	0	0	0									0	
4. # of Graduates Passing Exam:	0	0	0	0									0	Ť
5. Percentage of Grads Passing Exam:	0	0	0	0	0	0	0	0	0	0	0	0	0	Avg.
9	0	0	0	0	-		_			-	-		- 1	

Cancel		Save



Annual Report: 2018 School Number: 072243 School Name: Ultrasound Institute Annual Report Status: Submitted

4250 E. Camelback Rd., Bldg. K, Ste. 190

City: Phoenix State: AZ Zip: 85018

			GRA	DUATIO	ON AND	EMPLOY	MENT	CHART						
		١	You mus	st SAVE	the G&	E form t	o calcu	late tot	als		-0.			
Cancel										☑ Complet	е	Sa	ave	
Approved Program Title:		Cardiac I	Ultrasound	& Conger	nital Heart	Disease (Pl	D Echo)							
Program Code:	170		_											
Credential:	Diploma													
Report Date:	7/2018		Progran	m Length	in Months:	9	9							
Beginning Date:	3/2016		End Da	te:			2/2017							
Is this chart for a satellite location? OYes No)													
Is this chart for a program offered 100% via Distance	Education	n? OYe	s No											
				R	EPORTI	NG PER	IOD							
Class Start Date (eg 01/15):													Total	%
Number Started:													0	
Transfers to Another Program:													0	0%
Transfers from Another Program:													0	0%
Total Starts (+/- Transfers):	0	0	0	0	0	0	0	0	0	0	0	0	0	1
Unavailable for Graduation:													0	0%
Students Available For Graduation:	0	0	0	0	0	0	0	0	0	0	0	0	0	0%
Withdrawn/Terminated Students:													0	0%
Graduates within 150% Program Length:	0	0	0	0	0	0	0	0	0	0	0	0	0	0%
GRADUATION RATE	0%	0%	0%	0%	0%	0%	0%	0%	0%	0%	0%	0%		0%
													0	0%
Graduates - Further Education:														
Graduates - Unavailable for Employment:													0	0%
Graduates - Available for Employment:	0	0	0	0	0	0	0	0	0	0	0	0	0	0%
Graduates - Employed in Field:	<u> </u>		_		_								0	0%
EMPLOYMENT RATE	0%	0%	0%	0%	0%	0%	0%	0%	0%	0%	0%	0%		0%
Graduates - Unrelated Occupation:													0	0%
Graduates - Unemployed:													0	0%
Graduates - Unknown:													0	0%
Non-Graduated Students Who Obtained Training Related Employment													0	0%
Employment Rate with Non-Graduated Employed Students	0%	0%	0%	0%	0%	0%	0%	0%	0%	0%	0%	0%		0%
		DENIO: -	 / 25-		TTC:	VAL	TTC	DAGG 5	TEC C:	IART.				
Licensure / Certification Name:	LIC	LENSUF	KE / CEI	KITETCA	411ON E	XAMINA	VITON	PA35 K/	ATES Ch	IAKI				
Class Start Date:														
2. Number of Graduates:													0	
3. # of Graduates Taking Exam:													0	
4. # of Graduates Passing Exam:		İ	Ì		Ĭ	Ì	Ì						0	
5. Percentage of Grads Passing Exam:	0	0	0	0	0	0	0	0	0	0	0	0	0	Avg.
Licensure / Certification Examination Agency Rate:	i –			İ									0	0

Cancel		Save



Annual Report: 2018 School Number: 072243 School Name: Ultrasound Institute Status: Submitted

4250 E.
Camelback
Rd., Bldg. K,

City: Phoenix State: AZ Zip: 85018

Ste. 190 **GRADUATION AND EMPLOYMENT CHART** You must SAVE the G&E form to calculate totals Cancel ☑ Complete Approved Program Title: Magnetic Resonance Imaging (Long) Program Code: 170 Credential: Diploma Report Date: 7/2018 Program Length in Months: 🤎 Beginning Date: 6/2015 End Date: 5/2016 Is this chart for a satellite location? ○Yes ● No Is this chart for a program offered 100% via Distance Education? ○Yes

No

No REPORTING PERIOD Class Start Date (eg 01/15): % 0 Number Started: 0 Transfers to Another Program: 0% Transfers from Another Program: 0 0% Total Starts (+/- Transfers): 0 0 0 0 0 0 0 0 0 0% Unavailable for Graduation: 🤎 Students Available For Graduation: 0 0 0 0 0 0 0 0 0 0 0 0 0 0% Withdrawn/Terminated Students: 0 0% Graduates within 150% Program Length: 0 0 0 0 0 0 0 0 0 0 0% 0 **GRADUATION RATE 0%** 0% 0% 0% 0% 0% 0% 0% 0% 0% 0% 0% 0% 0 0% Graduates - Further Education: 0 0% Graduates - Unavailable for Employment: 🤎 Graduates - Available for Employment: 0 0% 0 0 Graduates - Employed in Field: 0 0% **EMPLOYMENT RATE 0%** 0% 0% 0% 0% 0% 0% 0% 0% 0% 0% 0% 0% Graduates - Unrelated Occupation: 0 0% 0 Graduates - Unemployed: 0% 0 0% Non-Graduated Students Who Obtained 0 0% **Training Related Employment** Employment Rate with Non-Graduated Employed Students 0% 0% 0% 0% 0% 0% 0% 0% 0% 0% 0% 0% 0% LICENSURE / CERTIFICATION EXAMINATION PASS RATES CHART Licensure / Certification Name: 1. Class Start Date: 2. Number of Graduates: 0 3. # of Graduates Taking Exam: 0 o 4. # of Graduates Passing Exam: 0 0 0 5. Percentage of Grads Passing Exam: 0 Avg. Licensure / Certification Examination Agency Rate: 0 0

1 of 2 10/10/2018, 1:17 PM

Cancel		Save



School Name: West Coast Ultrasound Annual Report Status: Annual Report: School Number: **072243** 2018 Submitted

Institute

4250 E. Camelback Rd., Bldg. K, Ste. 190 Address1:

City: Phoenix State: AZ Zip: 85018

			GRA	DUATIO	N AND	EMPLO'	YMENT	CHART						
		Y	ou mus	st SAVE	the G&	E form	to calcu	late tot	als					
Cancel										☑ Complete		Si	ave	
Approved Program Title:	Diagnos	tic Medica	l Sonograp	ohy										
Program Code:	164		_											
Credential:	BS													
Report Date:	7/2018		Prograr	n Length i	n Months:	()	36							
Beginning Date:	10/201	2	End Da	te:			9/2013							
Is this chart for a satellite location? OYes No														
Is this chart for a program offered 100% via Distance I	Educatio	n? OYes	⊚ No ⁽	3)										
					EPORTI	NG PER	IOD							
Class Start Date (eg 01/15):													Total	%
Number Started:													0	
Transfers to Another Program:													0	0%
Transfers from Another Program:		ĺ		İ	i								0	0%
Total Starts (+/- Transfers):	0	0	0	0	0	0	0	0	0	0	0	0	0	
Unavailable for Graduation:													0	0%
Students Available For Graduation:	0	0	0	0	0	0	0	0	0	0	0	0	0	0%
Withdrawn/Terminated Students:													0	0%
Graduates within 150% Program Length:	0	0	0	0	0	0	0	0	0	0	0	0	0	0%
GRADUATION RATE	0%	0%	0%	0%	0%	0%	0%	0%	0%	0%	0%	0%		0%
Graduates - Further Education:		Ì	ĺ		ĺ								0	0%
Graduates - Unavailable for Employment:													0	0%
Graduates - Available for Employment:	0	0	0	0	0	0	0	0	0	0	0	0	0	0%
Graduates - Employed in Field:													0	0%
EMPLOYMENT RATE	0%	0%	0%	0%	0%	0%	0%	0%	0%	0%	0%	0%		0%
Graduates - Unrelated Occupation:													0	0%
Graduates - Unemployed:													0	0%
Graduates - Unknown:													0	0%
Non-Graduated Students Who Obtained Training Related Employment													0	0%
Employment Rate with Non-Graduated Employed Students	0%	0%	0%	0%	0%	0%	0%	0%	0%	0%	0%	0%		0%
	1 74	CENCUS	E / CF	TIETO	TION	VA 14TF1	ATTON	PASS RA	TEC C'	JADT				
Licensure / Certification Name:	LIC	LENSUR	E / CEI	KITLICA	VITON E	VALITIN	HITON	-A35 KA	AIES Ch	IAKI				
Class Start Date:	 		T	Ī	T	Ī			Ī					
Number of Graduates:	i –		Ť		1								0	
3. # of Graduates Taking Exam:													0	
4. # of Graduates Passing Exam:		İ			Ĭ	İ			İ	Ì			0	
5. Percentage of Grads Passing Exam:	0	0	0	0	0	0	0	0	0	0	0	0	0	Avg.
Licensure / Certification Examination Agency Rate:	i –	Ť	Ti T		<u> </u>				Ti Ti				0	0

1 of 2 10/10/2018, 1:16 PM

Cancel		Save



School Annual School 2018 072243 Report:

West Coast **Ultrasound**

Annual Report Status:

Submitted

4250 E. Camelback Address1: Rd., Bldg. K,

Ste. 190

City: Phoenix State: AZ

85018 Zip:

GRADUATION AND EMPLOYMENT CHART You must SAVE the G&E form to calculate totals Cancel ☑ Complete Approved Program Title: Diagnostic Cardiovascular Sonography Program Code: 164 Credential: BS Report Date: 7/2018 Program Length in Months: 🤎 Beginning Date: 10/2012 End Date: 9/2013 Is this chart for a satellite location? ○Yes ● No Is this chart for a program offered 100% via Distance Education? ○Yes

No

No REPORTING PERIOD Class Start Date (eg 01/15): % 0 Number Started: 0 Transfers to Another Program: 0% Transfers from Another Program: 0 0% Total Starts (+/- Transfers): 0 0 0 0 0 0 0 0 0 0% Unavailable for Graduation: 🤎 Students Available For Graduation: 0 0 0 0 0 0 0 0 0 0 0 0 0 0% Withdrawn/Terminated Students: 0 0% Graduates within 150% Program Length: 0 0 0 0 0 0 0 0 0 0 0% 0 **GRADUATION RATE 0%** 0% 0% 0% 0% 0% 0% 0% 0% 0% 0% 0% 0% 0 0% Graduates - Further Education: 0 0% Graduates - Unavailable for Employment: 🤎 Graduates - Available for Employment: 0 0% 0 0 Graduates - Employed in Field: 0 0% **EMPLOYMENT RATE 0%** 0% 0% 0% 0% 0% 0% 0% 0% 0% 0% 0% 0% Graduates - Unrelated Occupation: 0 0% Graduates - Unemployed: 0 0% 0 0% Non-Graduated Students Who Obtained 0 0% **Training Related Employment** Employment Rate with Non-Graduated Employed Students 0% 0% 0% 0% 0% 0% 0% 0% 0% 0% 0% 0% 0% LICENSURE / CERTIFICATION EXAMINATION PASS RATES CHART Licensure / Certification Name: 1. Class Start Date: 2. Number of Graduates: 0 3. # of Graduates Taking Exam: 0 o 4. # of Graduates Passing Exam: 0 0 0 5. Percentage of Grads Passing Exam: 0 Avg. Licensure / Certification Examination Agency Rate: 0 0

1 of 2 10/10/2018, 1:15 PM

Cancel		Save



School Name: West Coast Ultrasound Annual Report Status: Annual Report: School Number: **072243** 2018 Submitted

Institute

4250 E. Camelback Rd., Bldg. K, Ste. 190 Address1:

City: Phoenix State: AZ Zip: 85018

			GRA	DUATIO	N AND	EMPLO'	YMENT	CHART						
			ou mus	st SAVE	the G&	E form	to calcu	late tot	als		.,			
Cancel										☑ Complete		S	ave	
Approved Program Title:	RN to E	BSN	,											
Program Code:	1799		-											
Credential:	BSN		-											
Report Date:	7/2018		Progran	n Length i	n Months:	(18							
Beginning Date:	1/2015	/2015		te:			12/2015							
Is this chart for a satellite location? ○Yes ⑥ No 🥨)													
Is this chart for a program offered 100% via Distance I	Educatio	n? OYes	s 💿 No (3										
					EPORTI	NG PER	IOD							
Class Start Date (eg 01/15):													Total	%
Number Started:			-		-								0	
			-		-						1			201
Transfers to Another Program:			_		_								0	0%
Transfers from Another Program:													0	0%
Total Starts (+/-Transfers):	0	0	0	0	0	0	0	0	0	0	0	0	0	
Unavailable for Graduation:													0	0%
Students Available For Graduation:	0	0	0	0	0	0	0	0	0	0	0	0	0	0%
Withdrawn/Terminated Students:													0	0%
Graduates within 150% Program Length:	0	0	0	0	0	0	0	0	0	0	0	0	0	0%
GRADUATION RATE	-	0%	0%	0%	0%	0%	0%	0%	0%	0%	0%	0%		0%
														-01
Graduates - Further Education:													0	0%
Graduates - Unavailable for Employment: 🖤													0	0%
Graduates - Available for Employment:	0	0	0	0	0	0	0	0	0	0	0	0	0	0%
Graduates - Employed in Field:													0	0%
EMPLOYMENT RATE	0%	0%	0%	0%	0%	0%	0%	0%	0%	0%	0%	0%		0%
Graduates - Unrelated Occupation:													0	0%
Graduates - Unemployed:			_										0	0%
Graduates - Unknown:			_		-								0	0%
Non-Graduated Students Who Obtained														70
Training Related Employment													0	0%
Employment Rate with	0%	0%	0%	0%	0%	0%	0%	0%	0%	0%	0%	0%		0%
Non-Graduated Employed Students	- / -	10.70		ļ • /·		10.00	• /*			10.0	, · ·	10.00	ļ	10.00
	LIC	CENSUF	RE / CEF	RTIFICA	TION E	XAMIN	ATION	PASS R	ATES CH	IART				
Licensure / Certification Name:														
1. Class Start Date:														
2. Number of Graduates:													0	
3. # of Graduates Taking Exam:													0	
4. # of Graduates Passing Exam:													0	
5. Percentage of Grads Passing Exam:	0	0	0	0	0	0	0	0	0	0	0	0	0	Avg
Licensure / Certification Examination Agency Rate:	i –	1			_	-i					İ		0	0

1 of 2 10/10/2018, 1:18 PM

Cancel		Save