2020 ANNUAL REPORT

GRADUATION AND EMPLOYMENT CHARTS

DATA PRESENTED FOR THE CONSIDERATION OF:

THE ACCREDITING COMMISSION OF CAREER SCHOOLS AND COLLEGES (ACCSC)

BY:

MAIN CAMPUS

3580 WILSHIRE BLVD., 4^{TH} FLOOR LOS ANGELES, CALIFORNIA 90010

ONTARIO BRANCH CAMPUS

3700 EAST INLAND EMPIRE BOULEVARD, SUITE 235 ONTARIO, CALIFORNIA 91764

PHOENIX BRANCH CAMPUS

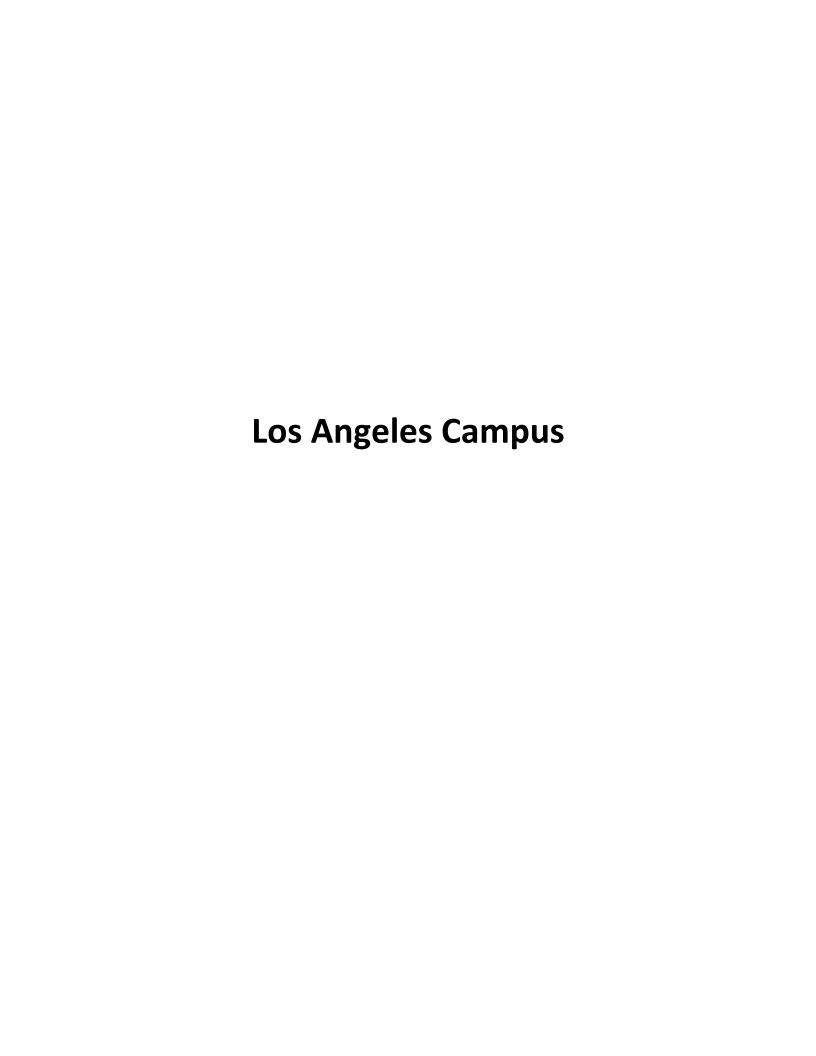
3110 NORTH CENTRAL AVENUE, SUITE L-100 PHOENIX, AZ 85012

SUBMITTED TO ACCSC OCTOBER 2020

2020 ACCSC Annual Report - Graduation & Employment Summary

				Los Angel	es		Ontario)	Phoenix					
	Length		Cohort	Graduation	Employment	Cohort	Graduation	Employment	Cohort	Graduation	Employment			
	(mo's)	Credential	Size	Rate	Rate	Size	Rate	Rate	Size	Rate	Rate			
Magnetic Resonance														
Imaging (Short) 1	9	Diploma	0	0%	0%	0	0%	0%	0	0%	0%			
Pediatric Cardiac														
Ultrasound and														
Congenital Heart														
Disease 1	9	Diploma	4	100%	75%	6	100%	83%	0	0%	0%			
Magnetic Resonance														
Imaging (Long) 2	15	Diploma	0	0%	0%	0	0%	0%	0	0%	0%			
										Program not	Program not			
Manational Number	15	Dialogo	22	F F 0/	750/	00	F 20/	700/	/a	availble at this	availble at this			
Vocational Nursing 2	15	Diploma	22	55%	75%	89	52%	76%	n/a	campus	campus			
				Program not availble at this	Program not availble at this		Program not availble at this	Program not availble at this						
Practical Nursing 3	12	Diploma	n/a	campus	campus	n/a	campus	campus	n/a	n/a	n/a			
Magnetic Resonance		·		· · · · · · · · · · · · · · · · · · ·			·	-		,				
Imaging 4	21	AAS	24	88%	71%	41	78%	74%	34	74%	80%			
Cardiovascular														
Sonography (21 mo) ₄	21	AAS	35	66%	83%	43	74%	75%	n/a	n/a	n/a			
Cardiovascular														
Sonography (24 mo)5	24	AAS	2	50%	100%	12	67%	100%	35	51%	83%			
Diagnostic Medical														
Sonography (21 mo) ₄	21	AAS	21	53%	71%	73	60%	70%	n/a	n/a	n/a			
Diagnostic Medical														
Sonography (24 mo)5	24	AAS	10	57%	75%	17	88%	73%	134	68%	79%			
Diagnostic Vascular														
Sonography 4	21	AAS	n/a	n/a	n/a	n/a	n/a	n/a	n/a	n/a	n/a			
RN to BSN Degree														
Completion 6	18	BS	n/a	n/a	n/a	n/a	n/a	n/a	n/a	n/a	n/a			
Diagnostic Medical					,			_		_	<u> </u>			
Sonography 7	36	BS	n/a	n/a	n/a	n/a	n/a	n/a	n/a	n/a	n/a			
Diagnostic														
Cardiovascular	2.5	B.C				43	400/	750/	40	4.60/	750/			
Sonography 7	36	BS	n/a	n/a	n/a	12	42%	75%	10	44%	75%			

- 1 The graduation rate and employment rate are based off of the cohort of students starting between 3/2018 and 2/2019.
- ² The graduation rate and employment rate are based off of the cohort of students starting between 6/2017 and 5/2018.
- 3 This program is new (no cohort of students starting between 10/2017-9/2018). Graduation and employment rates are unknown at this time.
- 4 The graduation rate and employment rate are based off of the cohort of students starting between 9/2016 and 8/2017. If "n/a", program is new and Graduation/Employment rates are unknown at this time.
- 5 The graduation rate and employment rate are based off of the cohort of students starting between 4/2016 and 3/2017.
- 6 This program is new (no cohort of students starting between 1/2017-12/2017). Graduation and employment rates are unknown at this time.
- 7 The graduation rate and employment rate are based off of the cohort of students starting between 10/2014-9/2015. If "n/a", program is new and Graduation/Employment rates are unknown at this time.



	ACC	SC G	iradı	uatic	n ar	nd E	mpl	oym	ent (Chai	rt							
Sc	School #: 70458 Name of School: West Coast Ultrasound Institute Report Date: July-20																	
	City: Los Angeles St	CA	Zip: 90010 Phone: (310) 289-5123									Email: compliance@wcui.edu						
⊃rogran	rogram Title: Vocational Nursing Program Length in Months: 15																	
	Beginning Date of 12 Month Reporting Period: Jun-17 Ending Date of 12 Month Reporting Period: May-18												1					
	Please See the Gl				Line-B								,	1				
1	Class Start Date (month/year)	Jul-17	Oct-17	Jan-18	Apr-18									TOTAL	%	%=		
	Number Started	2	0	12	8							<u> </u>	<u> </u>	22	100%			
	Transfers to Another Program	0	0	0	0									0		3/2		
4	Transfers from Another Program	0	0	0	0									0	0%	4/2		
5	Total Starts plus/minus Transfers	2	0	12	8	0	0	0	0	0	0	0	0	22	100%			
	Unavailable for Graduation	0	0	0	0									0	0%	6/5		
	Students Available for Graduation	2		12	8	0	0	0	0	0	0	0	0		100%	7/5		
	Withdrawn/Terminated Students	0		6	4									10	45%	8/5		
9	Graduates within 150% of Program Length	2	0	6	4	0	0	0	0	0	0	0	0	12	55%	9/7		
10	GRADUATION RATE	100%	#####	50%	50%	#####	#####	#####	#####	#####	#####	#####	#####	55%		9/7		
	Graduates - Further Education	0		0	0									0	0%	11/9		
	Graduates - Unavailable for Employment	0		0	0					_				0	0%	12/9		
	Graduates - Available for Employment	2		6	4	0	0	0	0	0	0	0	0	12		13/9		
14 15	Graduates - Employed in Field EMPLOYMENT RATE	100%	0 #####	5 83%	2 50%	#####	#####	#####	#####	#####	#####	#####	#####	75%	75%	14/9 14/13		
					0			1				1	1		00/	16/13		
	Graduates - Unrelated Occupations Graduates - Unemployed	0		0										0	0% 25%	17/13		
	Graduates - Unemployed Graduates - Unknown	0	_	0	2 0									3	25%	18/13		
10	Oraquates - Officiowif	1 0	U	U	U			<u> </u>			<u> </u>	<u> </u>	<u> </u>	ı U	0 70	10/13		
Г	f there is a value other than zero in any of these fields	then there	o is an orr	or in the	data:													
}	Checking Calculation of Graduates	, then there			иата. О	0	0	n	0	0	0	0	n	n				
ŀ	Checking Calculation of Available for Employment	0	0	0	0	0	0	0	0	0	0	0		0				
ŀ	Checking Placement Accountability	0	0	0		0	0	0		·	0			0				
L		•		,								•	•		ı			
	Non-Graduated Students Who Obtained														00/	40/5		
19	Training Related Employment											<u> </u>	<u> </u>	0	0%	19/5		
20	Employment Rate with Non-Graduated Students Who Obtained	1	#####	020/	50 0/	#####	инипи	####	#### ##	#####	#####	инип п	####	750/				
20	Training Related Employmen	100%	#####	83%	5U%	#####	#####	#####	#####	#####	#####	#####	#####	75%				
Г	the value is assets they may be any of the entire	Un a se Albace - 1		ا مالما										1				
	f the value is greater than zero in any of these fields,	nen there i	is an error	in the da	ıta:													

LICENSURE / CERTIFICATION EXAMINATION PASS RATES CHART

School Number:	704	58	School	Name:		We	st Coast Ultraso	Report Date:	July-20	July-20				
Phone Number:	(310) 289	9-5123	Email A	ddress:		compli	ance@wcui.edu	ance@wcui.edu			Los Ang	eles	es State:	
Program Name:		V	ocational	Nursing			Credential:		Diploma		Program L	ength:	15	
Beginning Date of 12	2 Month R	eporting F	Period:		June-17		Endi	ng Date	of 12-Mon	th Rep	orting Period:		May-18	
Licensing Agency N	ame:			BVNPT			Licensure / Certification Name:				LVN/Licensed	d Vocatio	onal Nurse	
1. Class Start Date (M	lonth/Year):	Jul-17	Oct-17	Jan-18	Apr-18		T	<u> </u>			T	TOTALS	AVG.
2. Number of Gradua	ites:		2	0	6	4							12	3
3. # of Graduates Tak	king Exam:		2	0	6	3							11	2.75
4. # of Graduates Pas	ssing Exam	:	2	0	6	3							11	2.75
5. Percentage of Grads Passing Exam: 10			100%	0%	100%	100%							100%	75%
Licensure/ Certification Examination Agency Rate (Monthly):														#DIV/0!



ACCSC Graduation and Employment Chart School #: 72401 Name of School: West Coast Ultrasound Institute Report Date: July-20 City: Ontario St: CA 91764 (909) 483-3808 Email: compliance@wcui.edu Phone: Program Title: Vocational Nursing Program Length in Months: Beginning Date of 12 Month Reporting Period: Jun-17 Ending Date of 12 Month Reporting Period: Please See the Glossary Tab (below) for a Line-By-Line Reference to All Terms Used in this Chart Class Start Date (month/year) Jul-17 Oct-17 Jan-18 TOTAL % %= 2 Number Started 18 24 26 21 89 100% 3 Transfers to Another Program 0 0 0 3/2 4 Transfers from Another Program 0 0 0% 4/2 18 24 26 21 89 5 Total Starts plus/minus Transfers 0 0 100% Unavailable for Graduation 0 6 0 0 0% 6/5 18 24 26 21 89 100% Students Available for Graduation 7/5 8 Withdrawn/Terminated Students 9 12 10 43 48% 12 8/5 9 Graduates within 150% of Program Length 9 14 11 0 46 52% 12 0 0 0 0 0 9/7 10 **GRADUATION RATE** 50% 50% 54% 52% ##### ##### ##### ##### ##### | ##### | ##### | ##### 52% 9/7 11 Graduates - Further Education 0 0 0 0 0 0% 11/9 12 Graduates - Unavailable for Employment 0 0 0 0 0% 12/9 13 **Graduates - Available for Employment** 9 12 14 11 0 46 100% 13/9 14 Graduates - Employed in Field 5 35 9 13 8 76% 14/9 15 **EMPLOYMENT RATE** 56% 75% 93% 73% ##### ##### ##### ##### ##### ##### ##### ##### 76% 14/13 Graduates - Unrelated Occupations 0 0 0% 16/13 16 17 Graduates - Unemployed 4 3 3 11 24% 17/13 Graduates - Unknown 0 0 0 0 18/13 If there is a value other than zero in any of these fields, then there is an error in the data: Checking Calculation of Graduates Checking Calculation of Available for Employment 0 0 0 0 0 0 0 Checking Placement Accountability Non-Graduated Students Who Obtained 19 Training Related Employment 0% 19/5 **Employment Rate** with Non-Graduated Students Who Obtained 20 56% 75% 93% 73% | ##### | ##### | ##### | ##### | ##### | ##### | ##### | ##### **Training Related Employment** the value is greater than zero in any of these fields, then there is an error in the data: Checking Calculation of Non-Graduated Students -12 -12 -10 0 0 -43

LICENSURE / CERTIFICATION EXAMINATION PASS RATES CHART

School Number:	72401	School	Name:		We	st Coast Ultraso	Report Date:		July-20					
Phone Number: (909) 483-3808	Email A	ddress:		compli	ance@wcui.edu	City:		Ontario	State:		CA		
Program Name:	\	ocational/	Nursing			Credential:		Diploma		Program Le	ngth:	15		
Beginning Date of 12 Mon	th Reporting	Period:		June-17		Endi	ng Date o	of 12-Mont	h Rep	orting Period:		May-18		
Licensing Agency Name:			BVNPT			Licensure / Certification Name:				LVN/Licensed	Vocationa	onal Nurse		
1. Class Start Date (Month/	Year) :	Jul-17	Oct-17	Jan-18	Apr-18						<u> </u>	ΓΟΤΑLS	AVG.	
2. Number of Graduates:		9	12	14	11							46	11.5	
3. # of Graduates Taking Ex	am:	6	11	12	9							38	9.5	
4. # of Graduates Passing E	xam:	6	10	11	9							36	9	
5. Percentage of Grads Passing Exam: 100			91%	92%	100%							95%	96%	
Licensure/ Certification Exa Agency Rate <i>(Monthly)</i> :												#DIV/0!		

10/18/2020 Retention 2020




School Number: **072401** School Name: **Ultrasound Institute** Type: **Branch** Report Status: Annual Report: 2020

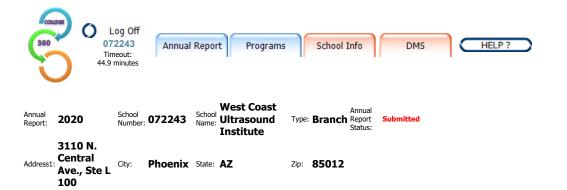
3700 E. Inland

Address1: Empire
Blvd. Ste.
235 City: Ontario State: CA Zip: **91764**

_																	
						RETE	NTION C	HART									
	Cancel				✓ Complete Save												
App	proved Program Title	Diagnostic M	ledical Sonography														
Pro	gram Code	164 BS															
Cre	dential																
Report Date 7/2020 Program Length in Mo							36										
Cohort Start Date 4/2018 Cohort End Date:							2/2020										
						REPO	RTING PE	RIOD									
1 Cohort Start Date (e.g. 01/20)					07/18	10/18	01/19	04/19	07/19	10/19	01/20					Total	%
2	Percentage of Program Co	mpleted a	as of Report Date	76%	68%	59%	51%	42%	34%	25%	17%	0%	0%	0%	0%]	
3	Percentage of Program Re	emaining a	as of Report Date	24%	32%	41%	49%	58%	66%	75%	83%	100%	100%	100%	100%		
4	Number Started			2	3	1	10	0	8	0	14					38	
5	Transfers to Another Program			0	0	0	0	0	0	0	0					0	0%
6	Transfers from Another Program			0	0	0	0	0	0	0	0					o	0%
7	Total Starts (+/- Transfers)			2	3	1	10	0	8	0	14	0	0	0	0	38	
8	Unavailable for Retention			0	0	0	0	0	0	0	0					0	0%
9	Students Available For Retention	on		2	3	1	10	0	8	0	14	0	0	0	0	38	100%
10	Withdrawn/Terminated Students			1	0	0	3	0	3	0	1					8	21%
11	Total Retained Students			1	3	1	7	0	5	0	13	0	0	0	0	30	79%
12			ohort Retention Rate		100%	100%		0%	63%	0%	93%	0%	0%	0%	0%	+	79%
13			ogram Completed		25%	50%	75%	U%	03%	U%	33%	U%	JU%	U%	U%		1 3%
⊫	Total Students Retained	ogram Completed	30	25% 17	12	1	1										
⊫	Total Students	38	24	16	2	1											
16		Prog	ram Retention Rates		71%	75%	50%	Ī									
	Cancel												Sav	/e			



10/18/2020 Retention 2020



						RETE	NTION C	HART												
	Cancel							✓	Complete	ste										
Appr	oved Program Title	Practical Nursi	ing																	
Prog	ram Code	1710																		
Cred	ential	Diploma																		
Repo	ort Date	7/2020	Program Length in M	m Length in Months:				12												
Coho	ort Start Date	10/2019	Cohort End Date:				6/2020													
						REPOR	RTING PE	RIOD	<u>'</u>											
1	Cohort Start Date (e.g. 01/20)	ohort Start Date (e.g. 01/20)														Total	%			
2	Percentage of Program Co	mpleted as	s of Report Date	8%	0%	0%	0%	0%	0%	0%	0%	0%	0%	0%	0%					
3	Percentage of Program Re	emaining as	s of Report Date	92%	100%	100%	100%	100%	100%	100%	100%	100%	100%	100%	100%	Ī				
4	Number Started			19												19				
5	Transfers to Another Program			0												0	0%			
6	Transfers from Another Program			0												0	0%			
7	Total Starts (+/- Transfers)			19	0	0	0	0	0	0	0	0	0	0	0	19				
8	Unavailable for Retention			0												0	0%			
9	Students Available For Retention	on		19	0	0	0	0	0	0	0	0	0	0	0	19	100			
10	Withdrawn/Terminated Students			2												2	11%			
11	Total Retained Students			17	0	0	0	0	0	0	0	0	0	0	0	17	89%			
12		Col	hort Retention Rate		0%	0%	0%	0%	0%	0%	0%	0%	0%	0%	0%		89%			
13	Percent		gram Completed		25%	50%	75%	J 70	J 70	J 70	J 7/0	J 70	J 7/0	J ⁷⁰	J 7/0		J 5 %			
14	Total Students Retained	0	0	0	0	1														
15	Total Students		0	0	0	0	Ī													
16		Progra	am Retention Rates	0%	0%	0%	0%													
	Cancel												Sav	/e						